



UNRELENTING LIKE A PRO

The 2018 Sierra HD goes all in on premium. The trucks do it with quiet, refined interiors that put you in command of an available 6.6L Duramax Turbo Diesel engine—our most powerful ever—for robust hauling and trailering. They're the latest reminders that the same passion and purpose that drive you also drive us. We set our own standards and prove that Professional Grade isn't merely a label, it's a way of life. Sierra HD is the latest example of how we take a strong stance for what we believe in and pursue it like a pro.







SIERRA 2500HD SLT CREW CAB IN RED QUARTZ TINTCOAT (left)
SIERRA 3500 DENALI HD CREW CAB WITH DUAL REAR WHEELS IN DARK SLATE METALLIC (center)
SIERRA 2500 DENALI HD CREW CAB IN ONYX BLACK (right)



DESIGN

WHOEVER SAID YOU CAN'T JUDGE A BOOK BY ITS COVER NEVER LOOKED IN OUR DIRECTION. WITH STRENGTH AS A GUIDING PRINCIPLE, SIERRA HD IS DESIGNED TO BOLDLY REVEAL THE CAPABILITIES THAT LIE BENEATH.

DENALI



QUIETLY GOES ABOUT ITS BUSINESS

The Sierra Denali HD cabin combines triple door seals, inlaid doors, specialized powertrain mounts and other engineering achievements to create an exceptionally quiet environment. It's the solitude, comfort and craftsmanship you never expected in a heavy-duty pickup. Denali is also loaded with premium materials, along with French seam stitching, supportive heated and ventilated leather-appointed front bucket seats and generous storage. A hand-stitched heated leather-wrapped steering wheel and soft-touch instrument panel with burnished aluminum trim distinguish the premium-duty Sierra Denali HD from all others.

- + 12-Way Power Front Seats With Driver Memory
- + Standard Driver Alert Package
- + Denali-Exclusive Customizable Driver Display
- + Bose® Premium Seven-Speaker Audio System





ALL TERRAIN

FOLLOW YOUR IMAGINATION, NOT A MAP

America's roads are great for taking us where we need to go. But to take us where we want to go, there's the Sierra HD All Terrain. It's available on 2500HD and 3500HD SLT Crew Cab single-rear-wheel models—all with 4WD. Sierra HD All Terrain is engineered to help you handle a variety of surfaces and conditions. So go where you want.

- + Off-Road Suspension With Twin-Tube Rancho® Shocks
- + Protective Underbody Shield
- + Selectable Electronic 4WD Transfer Case
- + High-Capacity Air Filter
- + Driver-Selectable Hill Descent Control
- + Off-Road Inclinometer in Driver Information Center

- + Available 20" Polished Aluminum Wheels With Dark Argent Accents (2500HD Models)
- + All-Terrain Tires
- + Black Tubular 4" Round Assist Steps
- + Spray-On Bedliner
- + Exclusive All Terrain Cabin Design

ALL TERRAIN X

DREAM BIGGER. A LOT BIGGER.

Trail-ready style. Signature refinement. The Sierra HD All Terrain X adds off-road style and attitude to an already bold truck. The All Terrain X Package is available on Sierra SLT 2500HD 4WD Crew Cabs.

All Terrain X Tires The LT275/65R18 Mud-Terrain-rated Goodyear® Wrangler DuraTrac® MT tires (shown at right) are designed for off-road competence in dirt, gravel and mud, with on-road composure in dry, wet or wintry conditions.

Black Bed-Mounted Sport Bar It's designed to support the available accessory Off-Road LED Lighting Package.

Engines A 6.0L V-8 with Direct Injection (DI) and Variable Valve Timing (VVT) is standard. A Duramax Turbo Diesel engine with 445 hp and 910 lb-ft of torque is available.

PLUS:

- + Black B-Pillar Vinyl Wrap
- + Black, Heated, Power-Adjustable Trailering Mirrors With Memory, Power-Folding, Integrated Turn Signals and LED Rear Guidance Lamps
- + 18" Black Painted Aluminum Wheels











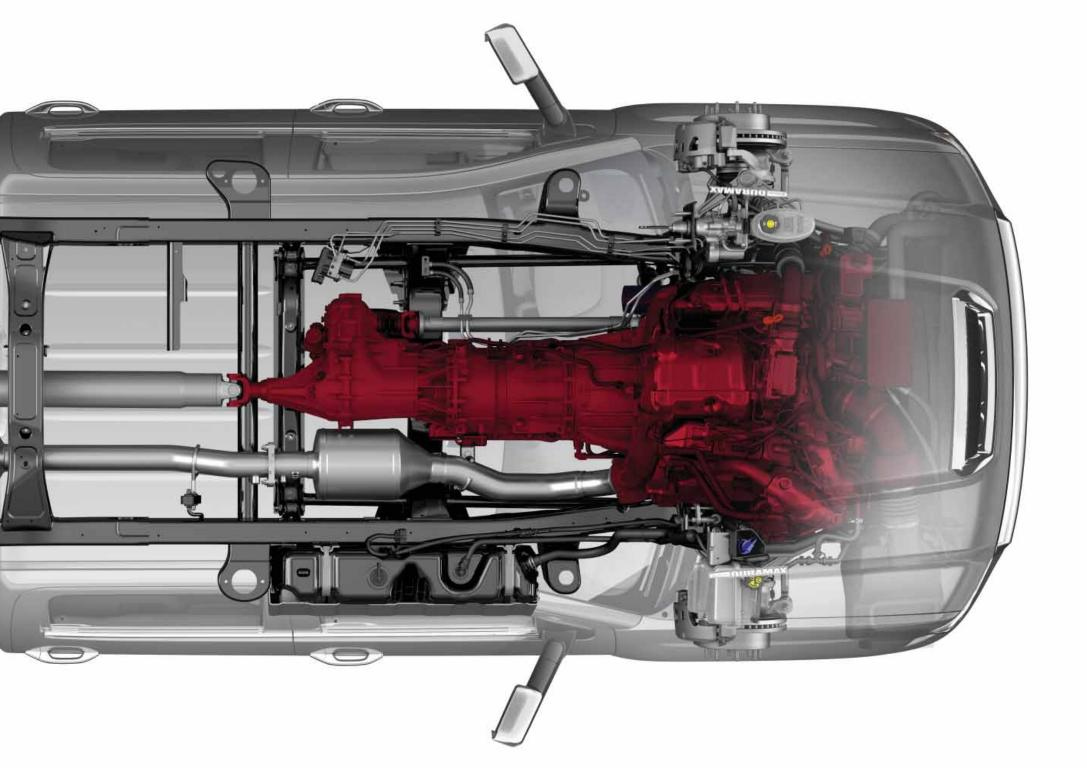
ENGINEERING

WHEN YOU'RE KNOWN FOR AMAZING FEATS OF ENGINEERING, YOU'RE CONSTANTLY LOOKING FOR A NEW GEAR TO SHIFT INTO. FORTUNATELY, WE FOUND IT WITHIN OURSELVES. YOU'LL FIND THE RESULT IN SIERRA HD.

WORKS HARD. HARDLY BREAKS A SWEAT.

Sierra HD trucks are designed, engineered and built to help you achieve more with the heavy-duty capability of the available 6.6L Duramax Turbo Diesel paired with the Allison® 1000 transmission. Sierra Denali HD offers robust payload and trailering as well as premium comfort and technology.





HORSEPOWER lb-ft of TORQUE

OUR MOST POWERFUL DURAMAX DIESEL-EVER


Sierra HD gets its heavy-duty power from a proven source, the available Duramax 6.6L V-8 Turbo Diesel with 910 lb-ft of torque and 445 hp under your right foot. Prefer your power gasoline-fueled? Sierra HD comes standard with the force and efficiency of our 360-hp Vortec 6.0L V-8.

- + Hood-Scoop Induction System Provides Cooler Induction Air Temperatures to

 Maximize Horsepower (Duramax)
- + Large Radiator Capacity for Excellent Cooling Performance (Duramax)
- + Allison 1000 6-Speed Automatic Transmission (Duramax)

THE TURNING POINT

GMC engineers love challenges. Sierra HD offers a steering system smart enough to tailor its response to your unique driving situation, in real time. Available Digital Steering Assist senses speed (especially important when trailering) to enable ease of handling at low speeds and improved steering feel at highway speeds. It also changes when the Tow/Haul button is activated, providing additional assist at reduced speeds and less at highway cruising speeds.



HIGHWAY SPEED

Highway Driving While cruising at highway speeds, Digital Steering Assist decreases power assist to enhance road feel for heightened confidence and reduced driver fatigue on uneven roads.

LOW SPEED

Trailering & Parking In low-speed situations, such as hitching up to a trailer or parking, Digital Steering Assist increases power steering assist for easier low-speed maneuverability.

A STRUCTURE OF STRENGTH

Vortec 6.0L V-8 It's standard on Sierra HD for uncompromised power. Developed for heavy-duty performance, it's paired with a 6-speed heavy-duty automatic transmission for maximum fifthwheel towing of up to 14,800 lbs.¹

Fully Boxed Frame The Sierra HD frame is fully boxed, with the front segments hydroformed to minimize weight without sacrificing strength to tackle the toughest heavy-duty demands.

Eaton® Heavy-Duty Automatic Locking Rear Differential All Sierra HD models feature a class-exclusive² fully automatic locking rear differential for on- and off-road use.

Corrosion-Resistant Duralife Brake Rotors GMC
engineers used patented Ferritic Nitro-Carburizing (FNC)
technology that can help double rotor life.

Multileaf Rear Springs Mounted to the rear frame are 3"-wide leaf springs that help achieve a maximum payload rating of up to 7,153 lbs.³



StabiliTrak Sierra's electronic stability control system helps improve stability by detecting and reducing traction loss.

Independent Front Suspension Sierra HD's independent front suspension is designed for heavy-duty punishment as well as ride comfort. With the available Snow Plow Prep Package, Sierra HD achieves a Front Gross Axle Weight Rating of up to 6,000 lbs.4 You can make seasonal ride-height adjustments in minutes with a single wrench.

Heavy-Duty-Capable Hitches For heavy loads, the available conventional hitch mounted to the rear of Sierra HD offers optimal weight-carrying and weight-distributing properties of up to 20,000 lbs⁵ on one-ton models when properly equipped. And for trailering the heaviest of loads of up to 23,300 lbs⁶ when properly equipped, the available Gooseneck/Fifth-Wheel Prep Package makes Sierra HD models ready right from the factory to tow larger trailers. It features a frame-mounted hitch platform welded in place underneath the pickup box that accommodates a gooseneck ball hitch or fifth-wheel hitch-mounting brackets and includes a cargo-bed-mounted trailer harness.

Requires 2500HD Regular Cab 2WD with Vortec 6.DL V-8 gasoline engine and 4.10 rear axle ratio. Before you buy a vehicle or use it for trailering, carefully review the trailering section of the Owner's Manual. The weight of passengers, cargo and options or accessories may reduce the amount you can tow. *Excludes other GM vehicles. *Requires 3500HD Regular Cab DRW 2WD with 6.DL V-8 engine. These maximum payload ratings are intended for comparison purposes only. Before you buy a vehicle or use it to haul people or cargo, carefully review the vehicle loading section of the Owner's Manual and check the carrying capacity of your specific vehicle on the label on the inside of the driver's door jamb. *Capabilities and weight ratings are dependent upon model, engine, transmission and GVWR combinations. See your GMC dealer for details. *Requires 3500HD DRW model with available Duramax Diesel engine. Before you buy a vehicle or use it for trailering, carefully review the trailering section of the Owner's Manual. The weight of passengers, cargo and options or accessories may reduce the amount you can tow.

P. 21 | CAPABILITY | HANDLING

OUR REPUTATION FOLLOWS US

We believe that it's not just how much you tow, it's how well you tow that matters. That's why Sierra HD's available Duramax Diesel combined with seamlessly integrated trailering technologies generate the confidence to control heavy loads, especially in challenging situations. Because we're not only building heavy-duty trailering machines, we're building confidence in those who drive them.

Gooseneck/Fifth-Wheel Prep Package Available on all cab and box types, this package includes a box-mounted seven-pin trailer harness and hitch platform to fit a gooseneck or fifth-wheel hitch for factory-installed durability.

Premium Trailering Mirrors The available heated, power-adjustable trailering mirrors include segment-first LED rear guidance lamps. The lamps are integrated into each mirror to enhance trailer visibility when backing up. Also included are amber auxiliary clearance lamps. When equipped on All Terrain, SLT and Denali models, the mirrors include driver memory and can also power-fold to help in car washes and other tight places.

Diesel Exhaust Brake System The available switch-activated Diesel Exhaust Brake System offers exhaust braking capability at low engine speeds. It's combined with the Allison 1000 transmission's Tow/Haul mode and Automatic Grade Braking features to reduce the amount of conventional braking needed while trailering or traveling downhill.

Trailering Camera System This available dealer-installed accessory system¹ produced by EchoMaster® provides several vantage points for confident trailering. Integrated into Sierra's center screen, the system offers multiple simultaneous views around Sierra. See your dealer for complete details.

Trailer Brake Controller For control and easy monitoring of your trailer brakes, Sierra HD offers an available integrated trailer brake controller. It's located high and in easy reach of the steering wheel for quick adjustments and is included on SLE, SLT, Denali and 3500HD models.

Rear Vision Camera System The center screen serves as your monitor for the Rear Vision Camera System. Its dynamic grid lines help when backing up or hitching a trailer.

Trailer Sway Control Helps keep both Sierra HD and your trailer heading in the same direction, automatically. Sensors help detect a swaying trailer, and the system helps bring it back in line by applying both the truck's and the trailer's brakes (when properly equipped).

Tow/Haul Mode To accelerate when trailering or hauling heavy loads, Tow/Haul mode raises transmission upshift points. It also raises downshift points using engine compression to help slow your Sierra HD instead of merely braking.

Hill Start Assist To give you extra time to switch from the brake pedal to the accelerator on a 5 percent grade or more, Hill Start Assist holds the brakes momentarily to help prevent rolling back.

Transmission Temperature Gauge Located in the Driver Information Center (DIC). it allows you to monitor the transmission fluid operating temperature in real time.

P. 23 | CAPABILITY | TRAILERING



18,100 LBS

Sierra 2500HD Regular Cab 2WD with the available Duramax Turbo Diesel and equipped with a gooseneck or fifth-wheel hitch allows you to trailer up to 18,100 lbs.2

20,000 LBS

With the available Duramax Turbo Diesel engine, 3500HD

rating of up to 20,000 lbs, when properly equipped.2

dual-rear-wheel models offer a max conventional trailer weight

3500HD Conventional Hitch

The Sierra 3500HD Regular Cab 4WD dual-rear-wheel model with the available

23,300 LBS

3500HD Gooseneck/Fifth-Wheel Hitch

The IntelliHaul Trailering Camera System is an Associated Accessory sourced from EchoMaster, an independent supplier, and is not warranted by GM or its dealers. GM is not responsible for the safety or quality of third-party supplier alterations. EchoMaster provides a 3-year/36,000-mile manufacturer's warranty. For details on the warranty provided by EchoMaster (Power Brand of AAMP Global), please call 1-866-766-2267. ²Before you buy a vehicle or use it for trailering, carefully review the trailering section of the Owner's Manual. The weight of passengers, cargo and options or accessories may reduce the amount you can tow.

Duramax Turbo Diesel and equipped with a gooseneck or fifth-wheel hitch can pull even larger equipment, up to 23,300 lbs, when properly equipped.² The Double Cab can pull up to 23,200 lbs, when properly equipped.2



FUNCTIONALITY

WE ALL NEED HOBBIES. BUT WHEN IT COMES TO GETTING THE GENUINELY HARD WORK ACCOMPLISHED, WHY GO AMATEUR WHEN ONLY PROFESSIONAL GRADE WILL DO?



LOOKS LIKE A COCKPIT. PERFORMS LIKE A CONTROL TOWER.

Information gives us power. That's why Sierra HD positions information where it's easy to read at a glance (gauges are LED back-lit for enhanced night viewing) and controls are within reach. Sierra also offers advanced technologies to keep you connected, informed and in control of your surroundings.

4G Wi-Fi® Hotspot¹ Available 4G built-in Wi-Fi means a fast internet connection for up to seven web-enabled devices when Sierra is running. It's reliable, easy to use and can connect up to 50 feet around Sierra. Visit onstar.com for details.

GMC Infotainment System² The infotainment system features a 7" diagonal screen or available 8" diagonal screen for easy viewing and hands-free, voice-activated control of your smartphone. Stream music, sync MP3 music, receive vocalized text messages, benefit from Siri® Eyes Free³ assistance, connect libraries from multiple devices and store phone contacts.

Voice and Touch-Screen Navigation In response to your voice or touch, Sierra HD's available Navigation System⁴ displays 2-D or 3-D map graphics on the 8" diagonal center-mounted screen. Also included, NavTraffic⁵ (with 3 trial months of SiriusXM) incorporates real-time traffic and road conditions, directing you toward the most efficient route.

Rear Vision Camera System The center screen also serves as your monitor for the rear-vision camera. Its dynamic grid lines help provide the perfect target when backing up or hitching a trailer.

Customizable Driver Display Denali's 8" diagonal color Driver Information Center (DIC) lets you choose from three selectable themes—Standard, Technology and Media—to select the information you see and how you see it. The display can be navigated with steering-wheel-mounted controls.

Center Console Wireless Charging Mat⁶ Available wireless charging located on the center console lets you power up your compatible phone or device anytime the vehicle is running. No cords necessary.

Requires a compatible mobile device, active OnStar service and data plan. 4G service available in select markets. Visit onstar.com for coverage map, details and system limitations. Data plan provided by ATGT.® *Full functionality requires compatible Bluetooth® and smartphone. Some devices require USB connectivity. Data plan rates apply. *Requires GMC Infotainment System and compatible iPhone® running iOS 6 or newer. *Map coverage available in the United States, Puerto Rico and Canada. *If you decide to continue service after your trial, the subscription plan you choose will automatically renew thereafter and you will be charged according to your chosen payment method at then-current rates. Fees and taxes apply. To cancel, you must call SiriusXM at 1-866-635-2349. See SiriusXM Customer Agreement for complete terms at siriusxm.com. All fees and programming subject to change. For more information about NavTraffic, visit siriusxm.com/navtraffic. For more information about Travel Link, visit siriusxm.com/travellink. Sirius, XM, SiriusXM and all related marks and logos are trademarks of SiriusXM Radio, Inc. *The system wirelessly charges one PMA- or Qi-compatible mobile device. Some devices require an adapter or back cover. To check for phone or other device compatibility, visit my.gmc.com/learn for details.



STOPS JUST SHORT OF LOADING ITSELF

Get to work. To help you do just that, Sierra HD offers our most innovative cargo box ever. The highlight of this collaboration between engineering and design is the widely acclaimed CornerStep rear bumper. But we didn't stop there.

CornerStep Rear Bumper and Integrated Handgrips Crafted into the corners, the bumper steps make it easy to access the cargo box. The depth of the step accommodates large boots, and ergonomically designed handgrips on the top of the side rails help give you a boost into the bed.

Remote Power-Locking Tailgate This available convenience allows you to lock or unlock the tailgate from the key fob.

EZ-Lift and Lower Tailgate Loading the cargo box takes less effort thanks to an available EZ-Lift and Lower Tailgate. It also keeps the tailgate from slamming down.

Spray-On Bedliner To provide a permanent, durable, nonskid surface, the available (standard on Denali, All Terrain and All Terrain X) black liner covers the entire bed below the side rails, including the tailgate, front box top rail and lower tie-down hooks. It's designed to protect Sierra's premium fit and finish.

LED Under-Rail Lights Available LED lights are conveniently positioned under each cargo box rail to make it easier to load or unload at night, or when the box is enclosed by a tonneau cover.

Eight Tie-Down Hooks In addition to four lower stationary hooks are four patented, load-bearing movable upper hooks. Rated at 250 pounds¹ each, the upper hooks can be repositioned in several places around the box depending on the cargo being secured.

Bed Rail Protection Simple yet all-too-important elements like standard rail protectors at the top of the box improve damage resistance. And to help reduce turbulence, a rear spoiler is integrated into the top of the tailgate.

High-Strength Steel Bed Unlike the stamped-steel process, a roll-formed process is used in Sierra HD's cargo bed floor to allow for a higher-grade steel that's stronger, lighter and more durable. Sierra HD offers a maximum payload capacity of more than 3 tons² (up to 7,153 pounds on 3500HD 2WD Regular Cab models with dual rear wheels and 6.0L V-8 engine).





YOU CAN'T BE TOO AWARE

Sierra HD elevates pickup-truck safety by offering the Driver Alert Package. It includes Forward Collision Alert, Lane Departure Warning, Front and Rear Park Assist and the Safety Alert Seat.

Rear Park Assist This available feature alerts you to objects behind the truck.

Rear Vision Camera System The center screen serves as your monitor for the Rear Vision Camera System. Its dynamic grid lines help when backing up or hitching a trailer.

Safety Alert Seat This available seat warns you of potential traffic danger using directional vibration pulses from the seat cushion. Works with Forward Collision Alert, Lane Departure Warning and Front and Rear Park Assist.

Lane Departure Warning It's available to alert you when Sierra HD drifts over a lane line without signaling while traveling at least 35 mph.

Front Park Assist This available feature alerts you to objects in front of the truck.

Forward Collision Alert To help you prevent frontal crashes, this available technology alerts you when you are closing in on a vehicle ahead too quickly.

Safety features are no substitute for the driver's responsibility to operate the vehicle in a safe manner. The driver should remain attentive to traffic, surroundings and road conditions at all times. Read the vehicle Owner's Manual for important feature limitations and information.

¹A NOTE ON CHILD SAFETY: Always use safety belts and the correct child restraint for your child's age and size, even with air bags. Even in vehicles equipped with the Passenger Sensing System, children are safer when properly secured in a rear seat in the appropriate infant, child or booster seat. Never place a rear-facing infant restraint in the front seat of any vehicle equipped with an active frontal air bag. See your vehicle Owner's Manual and child safety seat instructions for more safety information.

Air Bags Sierra HD offers up to six air bags¹ (standard on 2500HD and select 3500HD models), including frontal, head-curtain with rollover protection and front-seat-mounted side-impact air bags.

BECAUSE NOT JUST ANY WHEELS WILL DO

Building a premium-duty truck like the Sierra HD means engineering every inch of it from the ground up—including the wheels it rides on.
That's why you'll find a selection of GMC wheels in a range of styles and sizes for your Sierra HD. See your dealer for more availability details.

2500HD WHEELS



17" Painted Steel (PYN) Standard on 2500HD Sierra



18" Painted Steel (PYT)
Available on 2500HD Sierra



17" Machined Aluminum (PYQ) Standard on 2500HD SLE; Available on 2500HD Sierra



18" Chromed Aluminum (PYR)
Standard on 2500HD SLT; Included on
2500HD All Terrain; Available on 2500HD SLE



18" Black Painted Aluminum (RT4) Included and only available with All Terrain X Package



20" 5-Spoke Polished Aluminum (PYU) Available on 2500HD SLE



20" 6-Spoke Polished Aluminum (Q7R) Available on 2500HD SLT



20" 5-Spoke Polished Aluminum With Dark Argent Accents (RTH) Available on 2500HD All Terrain

DENALI HD SRW WHEELS



20" Chromed Aluminum (RQA) Standard on 2500 Denali HD



18" Chromed Aluminum (PYR)
Standard on 3500 Denali HD SRW;
Available on 2500 Denali HD

3500HD SRW WHEELS



18" Painted Steel (PYT) Standard on 3500HD SRW Sierra



18" Chromed Aluminum (PYR)
Standard on 3500HD SRW SLE and
SLT; Included on 3500HD All Terrain

3500HD DRW WHEELS



17" Painted Steel (PYW)
Standard on 3500HD DRW Sierra



17" Painted Steel With Chrome Overlay (P06) Standard on 3500HD DRW SLE and SLT



17" Polished Forged Aluminum (RS7) Standard on 3500 Denali HD DRW; Available on 3500HD Crew Cab DRW SLE and SLT

ACCESSORIES

Go ahead, equip your Sierra HD exactly the way you want. Engineered to the same Professional Grade standards as your Sierra HD, GMC Accessories range from functional enhancements such as assist steps and storage systems to stylish accents.





Gooseneck Hitch Completion Package Tow heavy loads confidently with your Sierra HD using this available gooseneck hitch completion package.¹



Trailering Camera System–Associated Accessories
This available dealer-installed accessory system,²
produced by EchoMaster, provides several vantage
points for confident trailering. The system offers multiple
simultaneous views around Sierra HD, including views
from left and right side-view mirror cameras and a
trailer-mounted camera.



Fifth-Wheel Hitch Package-Associated Accessories
Haul confidently with your Sierra HD using this
available fifth-wheel hitch with standard legs
by CURT.^{™1,3}



Premium All-Weather Floor Liners Sierra's available floor liners take all-weather floor mat coverage further with raised edges to help protect floor and trim contours.



Stationary Toolbox This available diamond-patterned toolbox features a cover with dual gas shocks for smooth opening and closing, and it features the GMC logo.



Tonneau Covers The available soft cover shields cargo and easily rolls up to allow full access to the bed. The available hard cover is tri-folding and adds strong content protection.

Associated Accessories listed are from an independent supplier and are not warranted by GM or its dealers. GM is not responsible for the safety or quality of third-party supplier alterations. For details on the warranty provided by Associated Accessories suppliers, please call the Associated Accessory supplier at the telephone number shown with the accessory listing. Towing capacity is based on manufacturer specifications and assumes a properly equipped base vehicle. Consult your GMC dealer for details. Before you buy a vehicle or use it for trailering, carefully review the trailering section of the Owner's Manual. The weight of passengers, cargo and options or accessories may reduce the amount you can tow. *Non-GM warranty. EchoMaster provides a 3-year/36,000-mile manufacturer's limited warranty. For details on the warranty provided by CURT provides a 10-year limited manufacturer's warranty (limited lifetime warranty on select products). For details on the warranty provided by CURT Manufacturing, please call 1-877-287-8634.

INTERIOR COLORS/

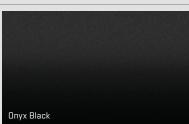
SEATING SURFACES INSTRUMENT PANEL ACCENTS DOOR AND CONSOLE ACCENTS VINYL CLOTH LEATHER APPOINTMENTS

MODELS	Axiom Aluminum	Dark Aluminum	Burnished Aluminum	Off-Road Carbon Accent	Mineral Caster Wood Tone	Grand Lace Wood Tone	Oblique Hanon Oak Wood Tone			Jet Black/ Dark Ash Cloth	Cocoa/Dune Cloth	Jet Black/Jet Black Leather-Appointed			Leather-Appointed			Cocoa/Dune Perforated Leather-Appointed	
SIERRA	-	-	-	-	-	-	-	0	•	-	-	-	-	-	-	-	-	-	-
SLE	•	-	-	-	●1	● ²	-	-	•	•	•	0	-	-	-	-	-	-	-
SLT	•	_	_	-	•1	● ²	_	-	-	-	_	•	0	_	•	0	•	0	-
ALL TERRAIN	-	•	-	•	-	-	-	-	-	-	-	_	_	•	-	-	-	-	-
DENALI	-	-	•	-	-	-	•	-	-	-	-	-	● ³	-	-	-	-	-	•3

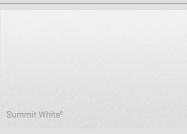
KEY ● STANDARD ○ AVAILABLE - NOT AVAILABLE

EXTERIOR COLORS (See your GMC dealer for more exterior color details and availability.)



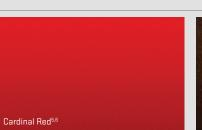


















SIERRA HD SPECIFICATIONS

CARGO DIMENSIONS¹

DIMENSIONS	STANDARD BOX	LONG BOX SRW	LONG BOX DRW	
Cargo Volume	61.0 cu. ft.	76.3 cu. ft.	76.3 cu. ft.	
Inside Width at Floor (in.)	51.0	51.0	51.0	
Box Length at Floor (in.)	78.9	97.8	97.8	
Inside Box Height (in.)	21.2	21.2	21.3	
EXTERIOR DIMENSIONS	REGULAR CAB	DOUBLE CAB	CREW CAB	
Height (in.)	77.3-77.9 ²	77.6-78.1 ²	77.8-78.3 ²	
Overall Length (in.)				
Standard Box	_	230.0	239.5	
Long Box	224.4	248.9	258.4	
INTERIOR DIMENSIONS (in.)	REGULAR CAB	DOUBLE CAB	CREW CAB	
Head Room (front/rear)	42.8/—	42.8/38.6	42.8/40.5	
Leg Room (front/rear)	45.2/—	45.2/34.6	45.2/40.9	
Shoulder Room (front/rear)	66.0/—	64.8/64.3	64.8/64.3	
Hip Room (front/rear)	60.7/—	60.7/60.2	60.7/60.2	
WHEELBASE (in.)	REGULAR CAB	DOUBLE CAB	CREW CAB	
Standard Box	_	144.2	153.7	
Long Box	133.6	158.1	167.7	

STANDARD TECHNICAL DATA

Series/Drive Type	2WD	4WD	
BRAKES All models: Power 4-wheel antilock braking system	14" diameter 4-wheel disc (includes Duralife rotors)	14" diameter 4-wheel disc (includes Duralife rotors)	
STEERING	Power recirculating ball with Smart Flow System	Power recirculating ball with Smart Flow System	
FUEL TANK CAPACITY (Approx. gals.)	36.0	36.0	
ALTERNATOR (amps)	150	150	
MAXIMUM GVWR ³ (Gross Vehicle Weight Rating, lbs)	VORTEC 6.0L V-8/DURAMAX 6.6L V-8 TURBO DIESEL		
	REGULAR CAB	DOUBLE CAB	CREW CAB
2500HD			
Standard Box	_/_	9,500/10,000	9,500/10,000
Long Box	9,500/9,900	9,500/10,000	9,900/10,000
3500HD			
SRW	10,700/11,400	11,000/11,600	11,000/11,600
DRW	13,500/13,025	13,025/13,025	13,025/13,025

¹Cargo and load capacity limited by weight and distribution. ²Depending on model and tire size selected. ³When properly equipped; includes weight of vehicle, passengers, cargo and equipment. ⁴Capacities and weight ratings are dependent on model, engine, transmission and GVWR combinations. See your GMC dealer for details.

ENGINES

	VORTEC 6.0L V-8 VVT (L96)	DURAMAX 6.6L V-8 TURBO DIESEL (L5P)
FUEL TYPE	Gasoline (FlexFuel)	Diesel (B20 biodiesel capable)
CAPACITY	6.0 liters (364 cu. in.)	6.6 liters (402 cu. in.)
SAE NET	360 @ 5,400	445 @ 2,800
HORSEPOWER @ RPM		
SAE NET	380 @ 4,200	910 @ 1,600
TORQUE (LB-FT) @ RPM		
ENGINE/MODEL AVAILABILITY		
Regular Cab	•	0
Double Cab	•	0
Crew Cab	•	0

SIERRA HD SUSPENSIONS

KEY ● STANDARD ○ AVAILABLE - NOT AVAILABLE

FRONT SUSPENSIONS ⁴ INDEPENDENT TORSION BAR	-2500HD/3500HD		REAR SUSPENSIONS SEMI-ELLIPTICAL MU	4 LTILEAF—2500HD/3500HD-SRW/3500)HD-DRW
STANDARD FRONT AXLE/ SPRING CAPACITY (lbs)	2WD	4WD	REAR AXLE/SPRING CAPACITY (lbs)	2WD	4WD
Regular Cab	4,400/4,400	4,400/4,400	Regular Cab	6,200/7,050/9,825	6,200/7,050/9,825
Double Cab	4,400/4,400	4,400/4,800	Double Cab	6,200/7,050/9,375	6,200/7,050/9,375
Crew Cab	4,400/4,400	4,800/4,800	Crew Cab	6,200/7,050/9,375	6,200/7,050/9,375

P. 39 | SELECTION | SPECIFICATIONS

SIERRA HD SPECIFICATIONS (CONTINUED)

MAXIMUM CONVENTIONAL TRAILER WEIGHT RATINGS¹ (Based on SAE J2807 performance requirements)

Model	Engine	Axle Ratio	GCWR ²	2500HD Standard Box 2WD SRW	2500HD Long Box 2WD SRW	3500HD Standard Box 2WD SRW	3500HD Long Box 2WD SRW	3500HD Long Box 2WD DRW	2500HD Standard Box 4WD SRW	2500HD Long Box 4WD SRW	3500HD Standard Box 4WD SRW	3500HD Long Box 4WD SRW	3500HD Long Box 4WD DRW
Regular Cab	Vortec 6.0L V-8	4.10	21,100	_	14,500	_	14,500	14,300	_	14,500	_	14,300	14,000
	Duramax 6.6L V-8	3.73	25,300	_	14,500	_	_	_	_	14,500	_	14,500	_
	Turbo Diesel	3.73	31,300	_	_	_	_	_	_	_	_	_	20,000
Double Cab	Vortec 6.0L V-8	4.10	21,100	13,000	14,400	_	14,200	13,800	13,000	14,100	_	13,900	13,600
	Duramax 6.6L V-8	3.73	25,300	13,000	14,500	_	14,500	_	13,000	14,500	_	14,500	_
	Turbo Diesel	3.73	31,300	_	_	_	_	20,000	_	_	_	_	20,000
Crew Cab	Vortec 6.0L V-8	4.10	21,100	13,000	14,300	13,000	14,100	13,700	13,000	13,900	13,000	13,700	13,400
	Duramax 6.6L V-8	3.73	25,300	13,000	14,500	13,000	14,500	_	13,000	14,500	13,000	15,000	_
	Turbo Diesel	3.73	31,300	_	_	_	_	20,000	_	_	_	_	20,000

SRW-Single Rear Wheel DRW-Dual Rear Wheel

MAXIMUM FIFTH-WHEEL/GOOSENECK TRAILER WEIGHT RATINGS1 (Based on SAE J2807 performance requirements)

Model	Engine	Axle Ratio	GCWR ²	2500HD Standard Box 2WD SRW	2500HD Long Box 2WD SRW	3500HD Standard Box 2WD SRW	3500HD Long Box 2WD SRW	3500HD Long Box 2WD DRW	2500HD Standard Box 4WD SRW	2500HD Long Box 4WD SRW	3500HD Standard Box 4WD SRW	3500HD Long Box 4WD SRW	3500HD Long Box 4WD DRW
Regular Cab	Vortec 6.0L V-8	4.10	21,100	_	14,800	_	14,600	14,300	_	14,500	_	14,300	13,900
	Duramax 6.6L V-8	3.73	25,300	_	18,100	_	_	_	_	15,900	_	17,600	_
	Turbo Diesel	3.73	31,300	_	_	_	_	_	_	_	_	_	23,300
Double Cab	Vortec 6.0L V-8	4.10	21,100	14,500	14,400	_	14,200	13,800	14,200	14,100	_	13,900	13,500
	Duramax 6.6L V-8	3.73	25,300	16,400	15,700	_	17,500	_	14,400	13,700	_	17,200	_
	Turbo Diesel	3.73	31,300	_	_	_	_	23,200	_	_	_	_	22,900
Crew Cab	Vortec 6.0L V-8	4.10	21,100	14,300	14,200	14,200	14,000	13,700	14,000	13,900	13,900	13,700	13,300
	Duramax 6.6L V-8	3.73	25,300	15,400	14,800	17,500	17,400	_	13,500	12,400	17,200	17,000	_
	Turbo Diesel	3.73	31,300	_	_	_	_	23,100	_	_	_	_	22,700

SRW-Single Rear Wheel DRW-Dual Rear Wheel ¹Before you buy a vehicle or use it for trailering, carefully review the trailering section of the Owner's Manual. The weight of passengers, cargo and options or accessories may reduce the amount you can tow. ²Gross Combined Weight Rating. When properly equipped, includes weight of the vehicle and trailer combination, including the weight of the driver, passengers, fuel, optional equipment and cargo in the vehicle and trailer.

AXLE RATINGS AND PLOW WEIGHTS

FRONT GROSS AXLE W NOTE: All models are ca						MAXIMUM PLOW WEI	GHTS ³ (4WD MOE	DELS ONLY)			
Model	Engine RPO	Engine Type	2500HD SRW	3500HD SRW	3500HD DRW	Model	Engine RPO	Engine Type	2500HD SRW	3500HD SRW	3500HD DRW
Regular Cab	L96	Gas	5,200	5,600	5,600	Regular Cab	L96	Gas	900	1,000	1,000
	L5P	Diesel	6,000	6,000	6,000		L5P	Diesel	975	975	925
Double Cab	L96	Gas	5,200/5,600	—/5,600	— /5,600	Double Cab	L96	Gas	775/1,000	—/1,000	—/1,000
Standard Box/Long Box	L5P	Diesel	6,000/6,000	—/6,000	-/6,000	Standard Box/Long Box	L5P	Diesel	825/775	— /800	— /775
Crew Cab	L96	Gas	5,200/5,600	5,600/5,600	— /5,600	Crew Cab	L96	Gas	725/950	1,000/950	— /925
Standard Box/Long Box	L5P	Diesel	6,000/6,000	6,000/6,000	— /6,000	Standard Box/Long Box	L5P	Diesel	775/700	800/725	— /700

SRW-Single Rear Wheel DRW-Dual Rear Wheel on a vehicle with average manufacturer option content and 150 lbs each for driver and one additional front-seat occupant. Additional equipment and occupants will reduce maximum plow weight. Rear compensating weight may be required to maintain front axle weight below 65% of total vehicle weight when equipped with snow plow. Consult your snow plow manufacturer for specific compensating weight recommendation.

MAXIMUM PAYLOAD1

Model	Engine	GVWR ²	2500HD Standard Bo 2WD SRW	ox 2500HD Long Box 2WD SRW	3500HD Standard Bo 2WD SRW	ox 3500HD Long Box 2WD SRW	3500HD Long Box 2WD DRW	2500HD Standard Bo 4WD SRW	x 2500HD Long Box 4WD SRW	3500HD Standard Bo 4WD SRW	3500HD Long Box 4WD SRW	3500HD Long Box 4WD DRW
Regular Cab	Vortec 6.0L V-8	9,300	_	3,534	_	_	_	_	_	_	_	_
		9,500	_	_	_	_	_	_	3,410	_	_	_
		10,400	_	_	_	4,390	_	_	_	_	_	_
		10,700	_	_	_	_	_	_	_	_	4,361	_
		13,400	_	_	_	_	_	_	_	_	_	6,724
		13,500	_	_	_	_	7,153	_	_	_	_	_
	Duramax 6.6L V-8	9,900	_	3,204	_	_	_	_	2,880	_	_	_
	Turbo Diesel	11,400	_	_	_	_	_	_	_	_	4,230	_
		13,025	_	_	_	_	_	_	_	_	_	5,518
Double Cab	Vortec 6.0L V-8	9,500	3,381	3,276	_	_	_	3,093	2,987	_	_	_
		10,700	_	_	_	4,246	_	_	_	_	_	_
		11,000	_	_	_	_	_	_	_	_	4,267	_
		13,025	_	_	_	_	6,235	_	_	_	_	5,955
	Duramax 6.6L V-8	10,000	2,951	2,845	_	_	_	2,662	2,557	_	_	_
	Turbo Diesel	11,200	_	_	_	3,916	_	_	_	_	_	_
		11,600	_	_	_	_	_	_	_	_	4,036	_
		13,025	_	_	_	_	5,404	_	_	_	_	5,124
Crew Cab	Vortec 6.0L V-8	9,500	3,233	3,141	_	_	_	2,943	_	_	_	_
		9,900	_	_	_	_	_	_	3,186	_	_	_
		10,500	_	_	4,052	_	_	_	_	_	_	_
		10,700	_	_	_	4,124	_	_	_	_	_	_
		10,800	_	_	_	_	_	_	_	4,058	_	_
		11,000	_	_	_	_	_	_	_	_	4,074	_
		13,025	_	_	_	_	6,112	_	_	_	_	5,761
	Duramax 6.6L V-8	10,000	2,803	2,711	_	_	_	2,513	2,356	_	_	_
	Turbo Diesel	11,100	_	_	3,821	_	_	_	_	_	_	_
		11,400	_	_	_	3,993	_	_	_	_	_	_
		11,500	_	_	_	_	_	_	_	3,927	_	_
		11,600	_	_	_	_	_	_	_	_	3,843	_
		13,025	_	_	_	_	5,281	_	_	_	_	4,930

These maximum payload ratings are intended for comparison purposes only. Before you buy a vehicle on the label on the label on the inside of the driver's door jamb. ²Gross Vehicle Weight Rating (GVWR). When properly equipped; includes weight of vehicle, passengers, cargo and equipment.



	SIERRA	SLE	SLT	ALL TERF	DENALI
CONFIGURATIONS					
REGULAR CAB	0	0	-	-	-
DOUBLE CAB	0	0	0	-	-
CREW CAB	0	0	0	•	•
2WD	0	0	0	-	0
4WD	0	0	0	•	0
DUAL REAR WHEELS (DRW)	0	0	0	-	0
MECHANICAL					
AIR FILTER High capacity	•	•	•	•	•
ALTERNATOR 150 amps	•	•	•	•	•
220 amps. Included with the Snow Plow Prep Package.	0	0	0	0	0
Dual, 150 amps and 220 amps each. Requires Duramax 6.6L V-8 Turbo Diesel engine.	0	0	0	0	0
AUXILIARY EXTERNAL TRANSMISSION OIL COOLER	•	•	•	•	•
AUXILIARY EXTERNAL ENGINE OIL COOLER	•	•	•	•	•
BATTERY Heavy-duty maintenance-free with rundown protection and retained accessory power. Includes dual batteries with Duramax 6.6L V-8 Turbo Diesel engine.	•	•	•	•	•
AUXILIARY BATTERY 730 Cold Cranking Amps (CCA). Requires Vortec 6.0L VVT SFI V-8 engine.	0	0	0	0	0
BRAKES 4-wheel disc with 4-wheel antilock (includes Duralife brake rotors)	•	•	•	•	•
CAPLESS FUEL FILL Not available with Duramax 6.6L V-8 Turbo Diesel or ZW9 Box Delete	•	•	•	•	•
COLD-WEATHER PROVISIONS Includes front radiator grille and front bumper openings cover. Requires Duramax 6.6L V-8 Turbo Diesel engine.	0	0	0	0	0
FRAME Fully boxed with hydroformed front section	•	•	•	•	•
ENGINE Vortec 6.0L V-8 VVT FlexFuel with SFI	•	•	•	•	•
Duramax 6.6L V-8 Turbo Diesel with Direct Injection and B20 biodiesel capability. On SLT Crew Cab and Denali, included and only available with Duramax Plus Package.	0	0	0	0	0
ENGINE BLOCK HEATER Included with Duramax 6.6L V-8 Turbo Diesel engine	0	0	0	0	0
EXHAUST Aluminized stainless-steel muffler and tailpipe	•	•	•	•	•
EXHAUST BRAKE Switch activated. Included and only available with Duramax 6.6L V-8 Turbo Diesel engine.	0	0	0	0	0
HIGH IDLE SWITCH	0	0	0	0	0
INTEGRATED TRAILER BRAKE CONTROLLER Included on all 3500HD models. On 2500HD Sierra models, included and only available with Trailering Equipment Package.	0	•	•	•	•
STABILITRAK STABILITY CONTROL SYSTEM Includes Proactive Roll Avoidance, traction control, electronic Trailer Sway Control and Hill Start Assist	•	•	•	•	•
STEERING Power, recirculating ball with Smart Flow system	•	•	•	•	•

Digital Steering Assist. Requires Double Cab with 6.6L V-8 Turbo Diesel engine or Crew Cab model.

	SIERRA	SLE	SLT	ALL TERRA	DENALI
SUSPENSION Front independent with torsion bars. Includes 33 mm front stabilizer bar.	•	•	•	•	•
51 mm twin-tube shock absorbers	•	•	•	-	•
$\label{thm:continuous} Twin-tube\ Rancho^*-brand\ shock\ absorbers.\ Included\ and\ only\ available\ with\ Z71\ Off-Road\ Suspension\ Package.$	-	0	0	•	0
Rear multileaf springs, semielliptical with urethane jounce bumpers	•	•	•	•	•
TRANSMISSION 6L90-E 6-speed automatic. Includes Tow/Haul mode, Cruise Grade Braking and Powertrain Grade Braking.	•	•	•	•	•
Allison® 1000 Series 6-speed automatic. Includes Tow/Haul mode and electronic Powertrain Grade Braking. Requires Duramax 6.6L V-8 Turbo Diesel engine.	0	0	0	0	0
TRANSFER CASE 2-speed with 2.72-to-1 low-range, floor-mounted shifter (4WD models only)	•	-	-	-	-
Electronic shift rotary dial controls 2-speed and 2.72-to-1 low-range (4WD models only)	-	•	•	•	•
TRAILER WIRING PROVISIONS For camper, gooseneck and fifth-wheel trailer. Includes additional 7-way wiring harness located at rear of pickup box. Requires Trailering Equipment Package.	0	0	0	0	0
REAR AXLE 4.10 ratio. Requires Vortec 6.0L V-8 engine.	•	•	•	•	•
3.73 ratio. Requires Duramax 6.6L V-8 Turbo Diesel engine.	0	0	0	0	0
EATON® HEAVY-DUTY AUTOMATIC LOCKING REAR DIFFERENTIAL	•	•	•	•	•
INSTRUMENTATION AND CONTROLS					
DRIVER INFORMATION CENTER With 3.5" diagonal monochromatic display. Provides warning messages, odometer, trip odometer and basic vehicle information.	•	-	-	-	-
With 4.2" diagonal color display. Includes driver personalization, warning messages, odometer, trip odometer and vehicle information.	-	•	•	•	-
8" diagonal color customizable display	-	-	-	-	•
$\label{eq:power-adjustable} \textbf{PeDALS} \ \ \text{On SLE trim, included and only available with SLE Convenience Package. Not available on Regular Cab.}$	-	0	•	•	•
110-VOLT POWER OUTLET In-cabin, 3-prong, household-style outlet. On Sierra trim, included and only available with Sierra Convenience Package or Sierra Convenience Plus Package. On SLE trim, included and only available with the SLE Preferred Package or SLE Preferred Plus Package.	0	0	•	•	•
STEERING WHEEL Polyurethane with cruise controls	•	-	-	-	-
Leather-wrapped with audio and cruise controls	-	•	•	-	-
Heated and leather-wrapped with audio and cruise controls	-	-	0	•	•
STEERING COLUMN Tilt-Wheel, manual operation	•	•	-	-	-
Tilt-Wheel and telescopic manual operation. On SLE trim, included and only available with SLE Preferred Package or SLE Preferred Plus Package.	-	0	•	•	•
TEEN DRIVER A configurable feature that lets you activate customizable vehicle settings associated with a key fob, to encourage safe driving behavior. It can limit certain vehicle features, and it automatically turns on certain available safety systems in the vehicle. An in-vehicle report card gives you information on your teen's driving habits and helps you to continue to coach your new driver.	•	•	•	•	•

	SIERR/	SLE	SLT	ALL TE	DENAL
SEATING					
SEATS Front 3-passenger cloth 40/20/40 split bench with driver and front-passenger manual recline, manual driver lumbar control and outboard head restraints. Includes center fold-down armrest with storage.	•	-	-	-	-
Front 3-passenger vinyl 40/20/40 split bench with driver and front-passenger manual recline and outboard head restraints. Includes center fold-down armrest with storage.	0	-	-	-	-
Front 3-passenger cloth 40/20/40 split bench with driver and front-passenger manual recline, manual driver lumbar control and outboard head restraints. Includes center fold-down armrest and lockable storage compartment in lower seat cushion.	-	•	-	-	-
Front 3-passenger leather-appointed 40/20/40 split bench with heated seat cushions and seatbacks. Not available on Regular Cab models. Requires Jet Black interior trim and SLE Preferred Package or SLE Preferred Plus Package.	-	0	-	-	-
Front 3-passenger leather-appointed 40/20/40 split bench with 10-way power seat adjusters. Includes power lumbar control, heated seat cushions and seatbacks, 2-position driver memory (does not apply to lumbar adjuster) and adjustable head restraints.	-	-	•	-	-
Front cloth bucket seats with 10-way driver-seat power adjuster, 6-way passenger-seat power adjuster, heated seat cushions and seatbacks, adjustable head restraints, floor console and storage pockets. Not available on Regular Cab models.	-	0	-	-	-
Front leather-appointed bucket seats with 10-way power seat adjusters including power lumbar control, heated seat cushions and seatbacks, 2-position driver memory (does not apply to lumbar adjuster), adjustable head restraints and floor console and storage pockets	-	-	0	•	-
Seat adjuster, driver 10-way power. Requires bench seat. Included and only available with SLE Preferred Package or SLE Preferred Plus Package.	-	0	-	-	-
Heated driver and front-passenger cloth seating. Requires SLE Preferred Package and cloth 40/20/40 split bench seat. Not available on Regular Cab models.	-	0	-	-	-
Heated and ventilated perforated leather-appointed front bucket seats. On Denali trim, includes embroidered Denali logo on front seats and 12-way driver and front-passenger power adjuster, including power lumbar control	-	-	0	-	•
Folding rear 3-passenger bench. Double Cab models only. Includes child seat top tether anchor.	•	-	-	-	-
Folding rear 60/40 split 3-passenger bench. Includes child seat top tether anchor. On Sierra trim, Crew Cab models only. On SLE and SLT trims, Double Cab and Crew Cab models only.	•	•	•	•	•
, , , , , , , , , , , , , , , , , , , ,					

	SIERR	SLE	SLT	ALL T	DENA
NTERIOR DETAILS					
UXILIARY SWITCH BANK Includes 4 upfitter switches	0	-	-	-	-
LIMATE CONTROL Single-zone manual air conditioning	•	•	-	-	-
ual-zone automatic climate control. On SLE trim, included and only available with SLE Preferred Package SLE Preferred Plus Package. Not available on Regular Cab models.	-	0	•	•	•
RUISE CONTROL	•	•	•	•	•
EFOGGER Rear-window electric. On SLE trim, included and only available with SLE Preferred Package, SLE referred Plus Package or SLE Convenience Package.	0	0	•	•	•
OOR LOCKS Power	•	•	•	•	•
LOOR COVERING Graphite-colored rubberized vinyl	•	0	-	-	-
ubberized vinyl floor mats (Double and Crew Cab models include second-row floor mats)	0	•	-	-	-
olor-keyed carpeting	0	•	•	•	•
olor-keyed carpeted floor mats	-	-	•	-	•
ll-weather floor liners (dealer-installed). On SLE trim, included with SLE Preferred Plus Package.	0	0	0	•	0
EAR PARK ASSIST Ultrasonic. On Double Cab and Crew Cab models, included and only available with LE Convenience Package.	-	0	-	-	-
RONT AND REAR PARK ASSIST Ultrasonic. On SLE trim, requires Regular Cab and Driver Alert Package. n SLT trim, included with 2500HD SLT Gas Premium Plus Package, Duramax Plus Package or Driver lert Package.	-	0	0	•	•
EAR VISION CAMERA SYSTEM With dynamic grid lines	•	•	•	•	•
EMOTE VEHICLE STARTER SYSTEM On SLE trim, included and only available with SLE Preferred Package or LE Preferred Plus Package	-	0	•	•	•
EMOTE KEYLESS ENTRY On Sierra trim, included and only available with Sierra Convenience Package or erra Convenience Plus Package. Includes remote locking tailgate.	0	•	•	•	•
EARVIEW MIRROR With manual day/night adjustment	•	•	-	-	-
/ith rearview auto-dimming feature. Included and only available with exterior heated, power-adjustable rtical trailering mirrors on 2500HD SLE and 3500HD with Sierra trim.	0	0	•	•	•
LL PLATES Bright accent	-	-	-	•	•
UNROOF Power sliding with express-open. Crew Cab models only. Not available with provisions or of-mounted lamps/beacon or Snow Plow Prep Package.	-	-	0	0	0
NIVERSAL HOME REMOTE On SLE trim, included and only available with SLE Preferred Package or SLE referred Plus Package. Not available on Regular Cab models, provisions for roof-mounted lamps/beacon Snow Plow Prep Package.	-	0	•	•	•
/INDOWS Manual. Standard on Regular Cab with Sierra trim only.	•	-	-	-	-
ower with driver express-up and -down and express-down on all other windows. Standard on all ouble and Crew Cab models. On Sierra Regular Cab model, included and only available with Sierra onvenience Package.	0	•	•	•	•
ower rear sliding with rear defogger. Not available on Regular Cab models, provisions for roof-mounted mps/beacon or Snow Plow Prep Package. On SLE trim, included and only available with SLE Convenience ackage. On 2500HD SLT, included with 2500HD SLT Gas Premium Plus Package.	-	0	0	0	•
/IRELESS CHARGING MAT ¹ Center console-mounted. Requires Crew Cab or Double Cab models. Included not only available with front bucket seats. Not compatible with all devices.	-	0	0	•	•

¹The system wirelessly charges one PMA- or Qi-compatible mobile device. Some devices require an adapter or back cover. To check for phone or other device compatibility, visit my.gmc.com/learn for details.

P. 43 | SELECTION | SPECIFICATIONS

KEY ● STANDARD ○ AVAILABLE - NOT AVAILABLE - NOT AVAILABLE

_ • • • •

	SIERRA	SLE	SLT	ALL TERRA	DENALI
OPTION PACKAGES					
ALL TERRAIN X HD PACKAGE Requires 2500HD All Terrain Crew Cab Standard Box model. Includes 18" black painted aluminum wheels, LT 275/65R18 MT blackwall Goodyear® Wrangler DuraTrac® tires, black bed-mounted sport bar, power-adjustable heated power-folding trailering mirrors with integrated turn signals, cargo lamp, amber clearance lamps, black mirror caps, black front bumper skid plate and black B-pillar vinyl wrap.	-	-	-	0	-
2500HD SLT GAS PREMIUM PLUS PACKAGE Requires Crew Cab or Double Cab model. Includes Front and Rear Park Assist, heated steering wheel, power sliding rear window, 6" rectangular chromed tubular assist steps, Bose® premium audio system, 8" diagonal color touch-screen with GMC Infotainment System¹ with Navigation,² exterior memory-equipped heated power-adjustable vertical trailering mirrors with chrome caps, front leather-appointed bucket seats and spray-on bedliner. Requires (L96) Vortec 6.0L V-8 SFI engine. Not available with provisions for cab roof-mounted lamps/beacon, Snow Plow Prep Package or Duramax 6.6L V-8 Turbo Diesel engine.	-	-	0	-	-
DURAMAX PLUS PACKAGE Includes Duramax 6.6L V-8 Turbo Diesel engine, Allison 1000 6-speed transmission and exterior memory-equipped heated power-adjustable vertical trailering mirrors with chrome caps. On SLT trim, includes Bose premium audio system, Front and Rear Park Assist and 8" diagonal color touch-screen with Navigation? Requires Crew Cab model. On Denali trim, includes chrome recovery hooks.	-	-	0	0	0
SIERRA CONVENIENCE PACKAGE Includes exterior heated power-adjustable mirrors, remote keyless entry, remote locking tailgate, 110-volt AC power outlet, LED cargo box lighting and deep-tinted glass. Includes power windows on Regular Cab models.	0	-	-	-	-
SIERRA CONVENIENCE PLUS PACKAGE Requires gas-engine Crew Cab models. Includes black exterior heated power-adjustable vertical trailering mirrors, remote keyless entry, remote locking tailgate, 110-volt power outlet, LED cargo box lighting, deep-tinted glass, integrated trailer brake controller and Trailering Equipment Package. Not available with Sierra Convenience Package or Duramax 6.6L Turbo Diesel V-8 engine.	0	-	-	-	-
SLE CONVENIENCE PACKAGE Includes power-adjustable pedals, Rear Park Assist, power sliding rear window and rear-window defogger. When provisions for cab roof-mounted lamps/beacon or Snow Plow Prep Package are ordered, the power sliding rear window will not be included. Not available on Regular Cab models.	-	0	-	-	-
SLE PREFERRED PACKAGE includes driver 10-way power seat adjuster with front 40/20/40 split bench seat only. Also includes Remote Vehicle Starter System, front fog lamps, rear-window defogger, manual tilt-and-telescopic steering column and 110-volt power outlet. Also includes Universal Home Remote and dual-zone automatic climate control on Double Cab and Crew Cab models. When provisions for cab roof-mounted lamps/beacon or Snow Plow Prep Package are ordered, the Universal Home Remote will not be included.	-	0	-	-	-
SLE PREFERRED PLUS PACKAGE Requires gas-engine Double Cab or Crew Cab models. Includes driver 10-way power seat adjuster when ordered with front 40/20/40 split bench seat only, black exterior heated power-adjustable vertical trailering mirrors (2500HD models only), Remote Vehicle Starter System, front fog lamps, rear-window defogger, dual-zone automatic climate control, Universal Home Remote, manual tilt-and-telescopic steering wheel, 110-volt power outlet, spray-on bedliner and all-weather floor liners. When provisions for cab roof-mounted lamps/beacon or Snow Plow Prep Package are ordered, Universal Home Remote will not be included. Not available with SLE Preferred Package or Duramax 6.6L Turbo Diesel V-8 engine.	-	0	-	-	-
DRIVER ALERT PACKAGE Includes Lane Departure Warning, Forward Collision Alert, Safety Alert Seat and Front and Rear Park Assist. On SLT trim, requires heated and ventilated driver and front-passenger seating, full-feature leather-appointed bucket seats and heated steering wheel. On SLE trim, requires Regular Cab with Jet Black cloth interior and SLE Preferred Package. On 3500HD SLT models, also requires front-seat-mounted side-impact and front and rear head-curtain air bags.³	-	0	0	-	•

Z71 OFF-ROAD SUSPENSION PACKAGE Includes Hill Descent Control, underbody shields, twin-tube - O O O

TRAILERING EQUIPMENT PACKAGE Includes trailer hitch platform 2.5" with a 2.0" insert. 7-wire harness with

Rancho-brand shocks, Z71 front fender emblems (All Terrain door badge in lieu of Z71 emblem on All Terrain

independent fused trailering circuits mated to a 7-way sealed connector to hook up parking lamps, back-up

lamps, turn signals, an electric brake lead, battery and a ground. Connector also includes the 4-way blade-style

connector. On 2500HD Sierra models, included with Sierra Convenience Plus Package. Includes trailer brake

controller. Included on 3500HD Sierra models. Not available with rear bumper delete or box delete.

model) and off-road Driver Information Center graphics. Single Rear Wheel 4WD models only.

	SIERRA	SLE	SLT	ALL TERRA	DENALI
GOOSENECK/FIFTH-WHEEL PREP PACKAGE Includes hitch platform to accept gooseneck ball, drilled box noles and box-mounted trailer harness with connector. Requires Trailering Equipment Package, spray-on pedliner and trailering mirrors on 2500HD models.	0	0	0	0	0
SNOW PLOW PREP PACKAGE Includes power feed for back-up and roof emergency light, 220-amp alternator with gas or diesel engine, forward lamp wiring harness, provisions for cab roof-mounted lamps/ beacon, Underbody Shield Package and increased Front Gross Axle Weight Rating (FGAWR). 4WD models only. Alternator upgradeable to dual, 150 amps and 220 amps each with Duramax 6.6L Turbo Diesel V-8 engine. See your dealer for more details.	0	0	0	0	0
UNDERBODY SHIELD PACKAGE Includes frame-mounted shields, front underbody shield starting behind front bumper and running to first cross member, helping to protect the front underbody, oil pan, differential case and transfer case. Included with Snow Plow Prep Package or Z71 Off-Road Suspension Package.	0	0	0	•	•
PROVISIONS FOR CAB ROOF-MOUNTED LAMPS/BEACON Includes instrument-panel-mounted switch and electrical wiring tucked beneath the headliner for body upfitter to connect a body-mounted warning or emergency lamp. Included with Snow Plow Prep Package. Not available with Universal Home Remote, bower sliding rear window or power sunroof.	0	0	0	0	0
ENTERTAINMENT/COMMUNICATION/NAVIGATION					
7" DIAGONAL COLOR TOUCH-SCREEN WITH GMC INFOTAINMENT SYSTEM¹ Includes AM/FM, USB ports,4 auxiliary jack, Bluetooth®s streaming audio for music and select phones, hands-free smartphone integration and voice-activated technology for radio and phone	•	-	-	-	-
8" DIAGONAL COLOR TOUCH-SCREEN WITH GMC INFOTAINMENT SYSTEM¹ Includes AM/FM/SiriusXM6 standard for 3 months)/HD Radio, USB ports,4 auxiliary jack, Bluetooth5 streaming audio for music and select phones, hands-free smartphone integration and voice-activated technology for radio and phone	-	•	•	•	-
B" DIAGONAL COLOR TOUCH-SCREEN WITH GMC INFOTAINMENT SYSTEM ¹ AND NAVIGATION ² Includes all features of 8" diagonal color touch-screen with GMC Infotainment System plus Navigation feature	-	0	0	0	•
Single-slot CD/MP3 player	-	•	•	•	•
5-SPEAKER AUDIO SYSTEM	•	•	•	-	-
Bose premium audio system with 6 speakers (7-speaker system including subwoofer when ordered with bucket seats)	-	-	0	•	•
REAR-SEAT DVD ENTERTAINMENT SYSTEM Includes rear-seat Blu-ray/DVD player with 9.2" diagonal LCD display, 2 sets of digital wireless headphones, HDMI connector, Wi-Fi [®] 7 capability with select devices, Vided voice Over, 2 USB ports ⁴ and A/V remote control. Requires front bucket seats and Bose premium audio system. Replaces single-slot CD/MP3 player. Crew Cab models only.	-	-	0	0	0
BLUETOOTH ⁵ For phone, personal cell phone connectivity to vehicle audio system	•	•	•	•	•
	0	•	•	•	•
4G ⁷ WI-FI HOTSPOT CAPABILITY See your dealer for more details	_	•	•	•	•

	SIERRA	SLE	SLT	ALL TER	DENALI
EXTERIOR STYLING AND FUNCTIONALITY					
ASSIST STEPS Chromed tubular with 6" rectangular design. On SLT trim, included with Duramax Diesel engine and dual-rear-wheel models.	0	0	0	-	•
Black tubular 4" round	-	-	-	•	-
BUMPER Front, chrome. Includes chrome skid plate on SLT models.	•	•	•	-	-
Rear, chrome CornerStep bumper	•	•	•	-	-
Front, body-color. Includes black lower skid plate on All Terrain models and chrome skid plate on Denali models.	-	-	-	•	•
Rear, body-color CornerStep bumper	-	-	-	•	•
ROOF MARKER LAMPS Included with dual-rear-wheel models. Optional on single-rear-wheel models.	0	0	0	0	0
CARGO BOX Movable tie-downs, high-mounted (4)	•	•	•	•	•
Box rail caps	•	•	•	•	•
DOOR HANDLES Black	•	-	-	-	-
Body-color	-	•	-	•	-
Chrome	-	-	•	-	•
FOG LAMPS Front, halogen. On SLE trim, included and only available with SLE Preferred Package or SLE Preferred Plus Package.	-	0	•	•	•
GRILLE SURROUND Chrome	•	•	•	-	•
Chrome-accented center	-	•	•	-	-
Body-color with All Terrain black and chrome grille insert	-	-	-	•	-
Chrome with unique Denali accents	-	-	-	-	•
GLASS Solar-Ray tinted	•	-	-	-	-
Solar-Ray deep-tinted. Included and only available with Sierra Convenience Package or Sierra Convenience Plus Package on Sierra trim.	0	•	•	•	•
LIGHTS High-Intensity Discharge (HID) projector-beam headlamps. Includes GMC signature LED lighting.	•	•	•	•	•
Under-rail LED lighting, cargo box. Included and only available with Sierra Convenience Package or Sierra Convenience Plus Package on Sierra trim.	0	•	•	•	•
MOLDINGS Bodyside, body-color	-	•	-	•	-
Bodyside, chrome	-	-	•	-	•
RECOVERY HOOKS Front frame-mounted (black)	•	•	•	•	•
SPRAY-ON BEDLINER On SLT trim, included with 2500HD SLT Gas Premium Plus Package	0	0	0	•	•
TAILGATE Locking	•	-	-	-	-
Remote locking. On Sierra trim, included and only available with remote keyless entry, Sierra Convenience Package or Sierra Convenience Plus Package.	0	•	•	•	•
EZ-Lift and Lower feature	-	•	•	•	•
TIRE CARRIER Outside spare, winch-type. Includes lock.	•	•	•	•	•
WHEELHOUSE LINERS Rear. Single Rear Wheel Double Cab and Crew Cab models only.	-	•	•	•	•
WIPERS Front intermittent	•	•	•	•	•

	SIERRA	SLE	SLT	ALL TER	DENALI
EXTERIOR MIRRORS					
Manual-folding, black (2500HD Sierra models only)	•	-	-	-	-
Heated, power-adjustable, manual-folding, black (2500HD models only). On Sierra trim, included and only available with Sierra Convenience Package. Mirror caps are body-color on 2500HD SLE models.	0	•	-	-	-
Heated, power-adjustable/power-folding. With integrated turn-signal indicators, security approach lamps, driver-side auto-dimming and puddle lamps. Includes chrome mirror caps on SLT and Denali models. Includes black mirror caps on All Terrain models. Not available on 3500HD Sierra models.	-	-	•	•	•
VERTICAL TRAILERING Black, vertical trailering mirrors with manual folding and extension and lower convex spotter glass. Standard on 3500HD Sierra models. Requires Trailering Package on 2500HD Sierra models. Not available with Sierra Convenience Package.	0	-	-	-	-
Black, heated, power-adjustable vertical trailering mirrors with manual folding and extension, lower convex spotter glass, integrated turn-signal indicators, rear guidance lamps and amber auxiliary clearance lamps. On Sierra trim, requires Sierra Convenience Package when Sierra Convenience Plus Package is not ordered. Included with Sierra Convenience Plus Package. Includes auto-dimming inside rearview mirror. On SLE trim, includes auto-dimming inside rearview mirror. Included with SLE Preferred Plus Package. Standard on 3500HD SLE models.	0	0	-	-	-
Chrome cap, heated, power-adjustable vertical trailering mirrors with power folding, manual extension, driver memory, lower convex spotter glass, integrated turn-signal indicators, rear guidance lamps and amber auxiliary clearance lamps. Included with 2500HD SLT Gas Premium Plus Package and Duramax Plus Package. Standard on 3500HD SLT, All Terrain and Denali models. Mirror caps are black on All Terrain and All Terrain X models.	-	-	0	0	0
SAFETY AND SECURITY					

SAFETY AND SECURIT

Cab models. Includes dual-stage front-passenger air bag with infant-only Passenger Sensing System on 2500HD Regular Cab and 2500HD Double Cab models with a pickup box.

Front-seat-mounted side-impact driver and right front-passenger air bags for thorax and pelvis protection. Included on all 2500HD and select 3500HD models. See your dealer for more details and availability.

Front and rear head-curtain air bags for all outboard seating positions. Included on all 2500HD models. See your dealer for more details and availability.

DAYTIME RUNNING LAMPS With automatic lamp control

LANE DEPARTURE WARNING AND FORWARD COLLISION ALERT Included and only available with Driver Alert Package. On SLE trim, requires Regular Cab.

AIR BAGS³ Single-stage frontal for driver and front passenger on all 3500HD models and 2500HD Crew • • • • •

SAFETY ALERT SEAT Included and only available with Driver Alert Package. On SLE trim, requires
Regular Cab.

THEFT-DETERRENT SYSTEM Unauthorized entry. Included and only available with Remote Vehicle Starter
System on SLE trim.

TIRE PRESSURE MONITORING SYSTEM Includes Tire Fill Alert on all single-rear-wheel models. Does not monitor spare tire.

'Eull functionality requires compatible Bluetooth and smartphone. Some devices require USB connectivity. Data plan rates apply. App coverage available in the United States, Puerto Rico and Canada. ANOTE ON CHILD SAFETY: Always use safety belts and the correct child restraint for your child's age and size, even with air bags. Even in vehicles equipped with the Passenger Sensing System, children are safer when properly secured in a rear seat in the appropriate infant, child or booster seat. Never place a rear-facing infant restraint in the front seat of any vehicle equipped with an active frontal air bag. See your vehicle Owner's Manual and child safety seat instructions for more safety information. Not compatible with all devices. To to mygmc.com/learn to find out which phones are compatible with the vehicle. If you decide to continue service after your trial, the subscription plan you choose will automatically renew thereafter and you will be charged according to your chosen payment method at then-current rates. Fees and taxes apply. To cancel, you must call SiriusXM at 1-866-635-2349. See SiriusXM Customer Agreement for complete terms at siriusxm.com. All fees and programming subject to change. For more information about NavTraffic, visit siriusxm.com/navtraffic. For more information about Travel Link, visit siriusxm.com/travellink. Sirius, XM, SiriusXM and all related marks and logos are trademarks of SiriusXM Radio, Inc. Requires a compatible mobile device, active OnStar service and data plan. 4G service available in select markets. Visit onstar.com for coverage map, details and system limitations. Data plan provided by ATET.

KEY STANDARD OAVAILABLE - NOT AVAILABLE - NOT AVAILABLE - NOT AVAILABLE


EVEN OUR PROTECTION IS HEAVY-DUTY

Pro Grade Protection is standard on every 2018 Sierra HD. From maintenance to protecting your entire vehicle, you can drive with confidence.

- + Includes Two Maintenance Visits During the First 2 Years/24,000 Miles¹
- + 3-Year/36,000-Mile Bumper-to-Bumper Limited Warranty²
- + 5-Year/60,000-Mile Powertrain Limited Warranty²
- + 5-Year/100,000-Mile Duramax Diesel Powertrain Limited Warranty²
- + 5-Year/60,000-Mile Roadside Assistance/Courtesy Transportation²
- + 5-Year/100,000-Mile Duramax Diesel Roadside Assistance/Courtesy Transportation²







WE'RE AS CLOSE AS THE BLUE BUTTON

Connect to a specially trained OnStar¹ Advisor just by pushing the blue OnStar button offered in your Sierra HD.

Emergency: Help When It Matters Most. OnStar protects you and your passengers in the event of an emergency with the right help, right when you need it.

Automatic Crash Response.² Using built-in sensors, Automatic Crash Response can connect you to an OnStar Advisor immediately after a crash to help get you the care you need even if you can't ask for it. Using Injury Severity Prediction technology, professionally trained Advisors can notify first responders about the likelihood of serious injury so they can provide the right help, right away. You can feel confident knowing you have a team, 24/7, to get you the assistance you need.

Roadside Assistance.³ If you've got a flat tire or are low on gas, just push the blue OnStar button, and an Advisor will get things moving with Roadside Assistance. We can use GPS technology to pinpoint where you are and send a tow truck or whatever help you need. No matter how far you are from home, you're empowered with solutions that keep you moving.

Crisis Assist. During severe weather or a crisis, OnStar can provide critical guidance during your time of need. With Crisis Assist,² our Advisors provide a fast, knowledgeable resource for emergency assistance, special routing assistance and other services. We're a 24-hour connection and central point of contact for help when you need it most.

Security: Protection You Can Count On. Breathe easy knowing a comprehensive suite of Stolen Vehicle Assistance services is available to help protect your vehicle.

Stolen Vehicle Assistance.⁴ If your vehicle is stolen, you can be assured OnStar Advisors are ready to take action. Once you report your vehicle stolen, they can pinpoint its location, work with the police to quickly recover it, slow the vehicle if the conditions are safe to do so and even prevent it from restarting. And with Theft Alarm Notification,⁵ if your vehicle alarm sounds, we'll let you know via text, email and/or a phone call. One simple call puts a team into action to help recover your vehicle quickly and safely.

Visit onstar.com for coverage map, details and system limitations. Some service providers. Not all vehicles may transmit all crash data. Proadside service provided by Allstate Roadside Services vary by model and conditions. Visit onstar.com for vehicle availability, details and system limitations. Services vary by model and conditions. Visit onstar.com for vehicle availability, details and system limitations. Services vary by model and conditions. Visit onstar.com for vehicle availability, details and system limitations. Theft Alarm Notification features vary by vehicle. Requires factory-installed theft-deterrent system. Ressaging and data rates may apply.

CONVERSATION At GMC, we'd like to start a dialogue with you so we can learn more about each other. Join the conversation and share your passion for all things Professional Grade.

IMPORTANT WORDS

PRO GRADE PROTECTION

For 2018, Sierra HD comes with the Pro Grade Protection Plan, which includes two maintenance visits, Roadside Assistance and Courtesy Transportation.

Starting with the owner orientation—and full tank of gas—you receive when you take possession of your Sierra HD, to the 24-Hour Roadside Assistance, Courtesy Transportation and Travel Benefits, you receive a portfolio of owner privileges that lasts throughout your warranty. For expert product information, Roadside Assistance or other services, call 1-800-GMC-8782.

TRAVEL BENEFITS AND ROADSIDE ASSISTANCE Available around the clock: trip routing service, a program for reimbursement for trip interruption due to necessary warranty repairs, towing, flat tire change, jump-starts and more for 5 years or 60,000 miles (whichever comes first).

COURTESY TRANSPORTATION Available at participating dealers: shuttle service, reimbursement of certain public transportation or fuel expenses for overnight warranty repairs and courtesy rental for overnight work repairs. See your dealer for details.

GMC OWNER CENTER A complimentary, one-stop resource to enhance your GMC ownership experience. It's easy to

ONSTAR



OnStar services require vehicle electrical system (including battery), wireless service and GPS satellite signals to be available and operating for features to function properly. OnStar service required. OnStar acts as a link to existing emergency service providers. Not all vehicles may transmit all crash data. Visit onstar.com for coverage map, details and system limitations. Services vary by model and conditions.

SIRIUSXM SATELLITE RADIO



(SiriusXM)) SiriusXM Satellite Radio³ is standard on select Sierra HD models. It includes 3 trial months of service. SiriusXM Satellite Radio makes your drive come alive with commercial-free music

channels from virtually every genre, artist-dedicated channels, live performances and more. Tune in to live play-byplay from the biggest sports, exclusive entertainment from top personalities, compelling talk, hilarious comedy, world-class news, local traffic and weather and family-friendly programming. Welcome to the world of satellite radio. General Motors, its subsidiaries or suppliers to GM worldwide. We sometimes find it necessary to produce GMC Visit siriusxm.com for details.

GMC CERTIFIED SERVICE

To help your Sierra HD live up to its performance promise, GMC Certified Service—found exclusively at your GMC dealer—is there. With all the engineering excellence in Sierra HD, GM-trained technicians have the expertise to care for all of it.

ADDITIONAL NOTES

A NOTE ON CHILD SAFETY Always use safety belts and the correct child restraint for your child's age and size, even with air bags. Even in vehicles equipped with the Passenger Sensing System, children are safer when properly secured in a rear seat in the appropriate infant, child or booster seat. Never place a rear-facing infant restraint in the front seat

TRAILERING AND OFF-ROAD INFORMATION Please carefully review the Owner's Manual for important safety information about trailering or off-road driving in your vehicle.

FLEET ORDERS Some standard content may be deleted with fleet orders. See dealer for details.

ENGINES GMC products are equipped with engines produced by GM Powertrain or other suppliers to GM worldwide. The engines in GMC products may also be used in other GM makes and models.

subjects; convenient dealer locator; pricing guide, spec out your own vehicle. Or call 1-800-GMC-8782.

BUYPOWER CARD™ Now it's even easier to get into the GMC of your dreams. Every purchase gives you Earnings redeemable toward part or even all of a new GMC, Chevrolet, Buick or Cadillac. Every year, enjoy 5 percent Earnings on your first \$5,000 in purchases and 2 percent unlimited Earnings after that. No expiration on Earnings and no limit on

how much you can earn or redeem. Learn more at buypowercard.com/catalog. YOUR CARD IS THE KEY.™

IMPORTANT WORDS ABOUT THIS CATALOG We have tried to make this catalog comprehensive and factual. We reserve the right, however, to make changes at any time, without notice, in prices, colors, materials, equipment, this catalog and other printed materials provided at the dealership or affixed to vehicles are approximates based upon design and engineering drawings and prototypes and laboratory tests. Your vehicle may differ due to variations in manufacture and equipment. Since some information may have been updated since the time of printing, please check with your GMC dealer for complete details. GMC reserves the right to lengthen or shorten the model year for any product for any reason, or to start and end model years at different times. All competitive claims are based on the latest information available at the time of printing and GM Large Pickup segment.

AN IMPORTANT NOTE ABOUT ALTERATIONS AND WARRANTIES Installations or alterations to the original equipment vehicle (or chassis) as distributed by General Motors are not covered by the General Motors New-Vehicle Limited Warranty. The special body company, assembler, equipment installer or upfitter is solely responsible for warranties on the body or equipment and any alterations (or any effect of the alterations) to any of the parts, components, systems or assemblies installed by GM. General Motors is not responsible for the safety or quality of design features, materials or workmanship of any alterations by such suppliers.

NEW-VEHICLE LIMITED WARRANTY All GMC Sierra HD models come with a fully transferable, no-deductible 5-year/60.000-mile (whichever comes first) Powertrain Limited Warranty, GM vehicles registered in the USA are also covered for 3 years or 36,000 miles (whichever comes first). Coverage includes tires and towing to your nearest GMC dealership. Repairs will be made to correct any vehicle defect and most warranty repairs will be made at no charge. In addition, rust-through corrosion will be covered for 6 years or 100,000 miles (whichever comes first). Sierra HD also comes with two maintenance visits within the first 2 years/24,000 miles (whichever comes first). See dealer for details.

ASSEMBLY GMC vehicles and their components are assembled or produced by different operating units of vehicles with different or differently sourced components than originally scheduled. Since some options may be unavailable when your vehicle is assembled, we suggest that you verify that your vehicle includes the equipment you ordered or, if there are changes, that they are acceptable to you.

GMMOBILITY.COM (1-800-323-9935) GM Mobility offers financial assistance for eligible adaptive equipment to make automotive travel easier for persons with disabilities or special transportation needs. To learn more about

VISIT US AT GMC.COM