





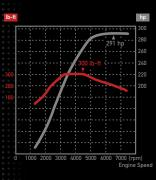




### **Encore performance.**

LANCER EVOLUTION'S ASTOUNDING PERFORMANCE IS STRONGER THAN EVER. AND WHILE EVOLUTION CONTINUES TO IMPROVE WITH EACH GENERATION, TWO FACTORS OF THIS WINNING EQUATION HAVE REMAINED THE SAME: ALL LANCER EVOLUTIONS ARE POWERED BY A 2.0-LITER TURBOCHARGED ENGINE AND ALL POSSESS THE GRIP OF ALL-WHEEL DRIVE.

THE NEWEST POWERPLANT IS A TECHNOLOGICAL TOUR DE FORCE, WITH FEATURES LIKE AN ADVANCED TWIN-SCROLL TURBOCHARGER, INTERCOOLER, AND AN ALUMINUM CYLINDER HEAD AND BLOCK. WITH THE LIGHTEST AND STRONGEST ENGINE IT'S EVER HAD, THE 2008 LANCER EVOLUTION IS ONE FAST ACT TO FOLLOW.



#### THE ESSENCE OF EVO

Lancer Evolution's racing heritage shines through loud and clear. The turbocharger and massive intercooler combine to produce 291 horsepower from only 2.0 liters. Enough to put a smile on anyone's face.



#### PERFORMANCE EQUALS POWER MINUS WEIGHT

The turbocharged 4B11t engine features an aluminum alloy block and cylinder head for light weight and efficiency. But it's not just light. It features a semi-closed deck designed to hold up under boost pressure.



#### TWIN-SCROLL TURBOCHARGER POWER

Turbocharged boost comes from the heart of the Lancer Evolution powerplant — a twin-scroll Mitsubishi Heavy Industries turbocharger that reduces lag for fast, linear power delivery.





EFFICIENT USE OF POWER IS KEY TO PERFORMANCE DRIVING AND PRECISELY WHY WE ENGINEERED OUR TWIN CLUTCH SPORTRONIC® SHIFT TRANSMISSION (TC-SST). THIS "AUTOMATED MANUAL" TRANSMISSION UTILIZES TWO CLUTCHES TO ACHIEVE THE POWER EFFICIENCY OF A MANUAL GEARBOX WHILE ALLOWING SMOOTH, ULTRA-FAST SHIFTING. AND WITH THREE SHIFT MODES TO CHOOSE FROM – NORMAL, SPORT AND S-SPORT – YOU'LL BE READY NO MATTER WHAT THE ROAD BRINGS.



#### TO SHIFT OR NOT TO SHIFT

If the three shift modes offered by Lancer Evolution's TC-SST transmission aren't enough, you can shift it yourself, too, with the magnesium paddle shifters mounted behind the steering wheel. The shifts are just as precise and lightning-fast as in the automatic modes, but you have complete control.



#### TWO CLUTCHES, SIX GEARS, NO PEDAL

The heart of the Twin Clutch Sportronic® Shift transmission is a tough group of closely spaced gears organized onto twin matching transmission shafts. This allows it to click off shifts much faster than any human driver, as well as keep power flowing between shifts.







## When cornered, its true character is revealed.


THE ROAD MAY BE UNPREDICTABLE, BUT YOU CAN ALWAYS RELY ON LANCER EVOLUTION TO HELP. WE AUGMENTED ITS ALREADY SURE-FOOTED NATURE WITH SUPER ALL-WHEEL CONTROL (S-AWC), AN ADVANCED ALL-WHEEL CONTROL SYSTEM THAT VARIES AVAILABLE TORQUE TO EACH WHEEL DEPENDING ON ROAD AND DRIVING CONDITIONS. DURING CORNERING, BRAKING AND ACCELERATING, OR WHEN NEGOTIATING TREACHEROUS ROAD SURFACES, S-AWC MAKES ADJUSTMENTS TO MAXIMIZE TRACTION AND MAINTAIN EVOLUTION'S AGREEABLE ROAD MANNERS.





#### POWERFUL CONTROL

Power is nothing without traction, so Lancer Evolution's AWD control system uses all four wheels and tires to get that power to the pavement. S-AWC unites the different parts of the system — Active Center Differential (ACD). Active Yaw Control (AYC), Active Stability Control (ASC) and a Sports Anti-lock Braking System (ABS). Power is transferred from front to rear via the ACD, while AYC varies power transfer from left to right. ASC helps keep the car on the driver's intended path while cornering and ABS helps shorten stopping distances. Adding versatility is a mode switch that lets the driver vary system behavior for different road surfaces. Set it on "TARMAC" and get ready for dynamics optimized for dry pavement. "GRAVEL" prepares Evolution for loose road action. On "SNOW" the system modulates power delivery to help increase traction on slippery surfaces like wet or snowy roads. This gives the driver unreal traction in almost any road condition or combination of turning, braking and acceleration.





# There's nothing like a few curves to set you straight.

FEW THINGS LIFT THE SPIRIT LIKE AN EXHILARATING DRIVE. ESPECIALLY WHEN THAT DRIVE IS IN THE 2008 LANCER EVOLUTION. FORGED WITH OUR RIGID REINFORCED IMPACT SAFETY EVOLUTION (RISE) UNIBODY, THIS IS OUR BEST-HANDLING LANCER EVOLUTION YET. WHILE WE MADE EVOLUTION STRONGER, WE USED A VARIETY OF WEIGHT SAVING MEASURES LIKE AN ALUMINUM ROOF AND ALUMINUM CONTROL ARMS TO HELP KEEP THE LANCER EVOLUTION — AND YOUR SPIRITS — LIGHT.

#### RACE-READY BRAKE

Evolution MR's racing-inspired Brembo® brakes feature 2-piece rotors with aluminum rotor hats. This reduces unsprung and rotating weight for better handling and performance without sacrificing any braking ability.





#### TOP-SHELF SUSPENSION

Race cars use the best parts for every purpose, no matter what the brand.

We brought this philosophy to Lancer Evolution MR, too — Eibach® springs and BILSTEIN® struts give uncompromising performance and handling. This suspension also keeps the ride supple over real-world pavement, with tough forged-aluminum control arms and a enough travel for tough roads.



#### PERFORMANCE FROM THE INSIDE

This Lancer Evolution is built on the most rigid foundation ever. The stiff unibody construction lets the suspension do what it's engineered to do: soak up bumps and g-forces. Careful use of technology, including aluminum roof, hood and fenders, and a rear-mounted battery optimize weight distribution front to rear and lower the center of gravity for enhanced performance and durability.





### Fast friends.

LANCER EVOLUTION'S SPORTY INTERIOR MAY LOOK ALL BUSINESS, BUT DON'T RACE TO CONCLUSIONS. EVEN WITH EVERY SEAT FILLED, THERE IS STILL ROOM FOR COMFORT. WITH PREMIUM FEATURES LIKE A SUPERB 650 WATT ROCKFORD FOSGATE® AUDIO SYSTEM, THE FIRM SUPPORT OF STANDARD RECARO® SEATS OR THE SUPPLE FEEL OF AVAILABLE LEATHER AND SUEDED SEATS, YOU AND YOUR FRIENDS WILL ENJOY A LEVEL OF REFINEMENT THAT MATCHES EVOLUTION'S EXCITEMENT. SO DON'T HESITATE TO TREAT THE GANG TO SOME FANTASTIC PERFORMANCE. REMEMBER: EXHILARATION LOVES COMPANY.

#### **RECARO® SEATS**

Lancer Evolution's incredible seats aren't just for looks. Thick, heavy bolsters give the driver and passenger support in even the fastest corner, while textured fabric or leather and sueded upholstery holds them firmly in upscale comfort.





#### YOUR CONNECTION TO THE ROAD

Together with the seat, the steering wheel is one of a driver's most critical connections to the car. We took this into account, giving Lancer Evolution a wheel designed to enhance the driving experience. The hefty leather rim feels good in the hands and the wheel has a small diameter for quick turning. Silver-finish trim gives it good looks as well.













#### **INFORMATION AHEAD**

Lancer Evolution's high-contrast meters give drivers critical information in a clear, readable format, day or night. The configurable multi-information display shows distance to empty, current gear position, fuel level, service reminders and more. The display also interfaces with the car's S-AWC, giving you even more performance information.



#### **FAST-KEY**

Lancer Evolution can be equipped with Mitsubishi's FAST-Key (Freehand Advanced Security Transmitter-Key) for easy access. When the FAST-Key is within 2.5 feet of the doors or trunk, simply grip the handle to unlock the door, and start the vehicle with the keys conveniently tucked away in a pocket.

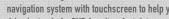


You can't experience the full range of Lancer Evolution's capabilities when you're trying to talk on a mobile phone, so we gave MR a Bluetooth® handsfree cellular phone interface with voice recognition. After setting up a phone, you can place calls, answer them, and even look up phone numbers and names without moving your hands from the steering wheel.

\*The Bluetooth® word mark and logos are owned by the Bluetooth SIG, Inc., and any use of such marks by Mitsubishi is under license.



seven locations (including a 10-inch long-throw PUNCH® subwoofer). All are controlled by a Digital Signal Processor with 650 watts of deep bass and crashing highs. It's more than just an add-on, too. Automatic sound compensation automatically adjusts volume and equalizer levels based



WITH MUSIC SERVER.

The best driving roads are hard to find, so Evolution comes with an available 30GB navigation system with touchscreen to help you take the long way home. It uses a hard drive instead of a DVD for ultra-fast data access, and includes a DVD player and a multiformat music system with 6GB (more than 1,200 tunes) of dedicated music storage.



Guiding. Entertaining.

LANCER EVOLUTION'S HIGH PERFORMANCE EXTENDS WELL BEYOND THE ENGINE COMPARTMENT. THE INSTRUMENT PANEL IS VIRTUALLY BRIMMING WITH HIGH-TECH ADVANCEMENTS LIKE A POWERFUL

ROCKFORD FOSGATE® AUDIO SYSTEM, BLUETOOTH®

TECHNOLOGY, LCD MULTI-INFORMATION DISPLAY AND

AVAILABLE 30GB HARD DRIVE NAVIGATION SYSTEM

Informing. Amazing.











#### **SPECIFICATIONS**

Fuel Tank Capacity

14.5 gal

#### POWER

POWER							
ENGINE					::::		
Engine Type	GSR/MR:	2.0-liter (1,998 cc) turbocharged inline-4, aluminum-alloy block and head (4B11t					
Valvetrain	GSR/MR:	DOHC, 16-valve with Mitsub	Mitsubishi Innovative Valve-timing Electronic Control (MIVEC)				
Horsepower/Torque	GSR/MR:	291 hp @ 6,500 rpm/300 lb-	291 hp @ 6,500 rpm/300 lb-ft @ 4,400 rpm				
EPA-Estimated City/ Highway Fuel Economy <sup>1</sup>	GSR/MR:	MT: 16/22 mpg TS-SST: 17/22 mpg					
Recommended Fuel	GSR/MR:	Premium unleaded					
TRANSMISSION					::::		
Transmission Type	GSR:	5-speed manual transmiss	5-speed manual transmission				
	MR:	6-speed Twin Clutch Sportr	onic® Shift Transr	nission (TC-SST)			
HANDLING							
SUSPENSION							
Front	GSR:	Inverted MacPherson-strut with forged aluminum control arms, strut tower bar					
	MR:	and stabilizer bar Inverted MacPherson-strut					
Rear	GSR: MR:	Independent multi-link with forged aluminum control arms and stabilizer bar Independent multi-link with forged aluminum control arms, BILSTEIN® dampers, Eibach® coil springs and stabilizer bar					
STEERING					::::		
Туре	rpe GSR/MR: Power rack-and-pinion; 2.27 turns, lock to lock						
Turning Circle	GSR/MR:	38.7 ft, curb to curb					
BRAKES					::::		
Front	GSR: MR:	13.8 in Brembo® ventilated disc 13.8 in Brembo® 2-piece ventilated disc					
Rear	GSR/MR:	13.0 in Brembo® ventilated	13.0 in Brembo® ventilated disc				
Control System	GSR/MR:	Standard 4-channel sports ABS with EBD					
WHEELS AND TIRES					::::		
Wheels/Tires	GSR: MR:	18x8.5 in Enkei® alloy, 245/40R18 Yokohama Advan® 18x8.5 in BBS® forged alloy, 245/40R18 Yokohama Advan®					
DIMENSIONS							
EXTERIOR :		INTERIOR					
Wheelbase	104.3 in	Head Room	Front: 39.6 in	Rear: 36.9 in			
Length	177.0 in	Shoulder Room	Front: 54.7 in	Rear: 54.3 in			
Width	71.3 in	Hip Room	Front: 53.3 in	Rear: 54.1 in			
Height	58.3 in	Leg Room	Front: 42.2 in	Rear: 36.1 in			
Track Width	Front: 60.8 in Rear: 60.8 in	Interior Volume	107.1 cu ft				
		Passenger Volume	100.2 cu ft				
WEIGHT AND CAPACITY		Cargo Volume	6.9 cu ft				
Curb Weight	GSR: 3,517 lbs MR: 3,594 lbs						

<sup>&</sup>lt;sup>1</sup>EPA estimates are to be used as a standardized comparison with other vehicles. Your actual mileage will vary depending on how you drive and maintain your vehicle.

#### **EQUIPMENT**

GSR		ANCE	GSR		AND SECURITY
S	S	291-horsepower turbocharged 2.0-liter DOHC MIVEC	S	S	Reinforced Impact Safety Evolution (RISE) unibody
S	_	engine (4B11t) 5-speed manual transmission	S	S	construction with front and rear crumple zones  Dual advanced front airbags with seat position and
_	S	6-speed Twin Clutch Sportronic® Shift Transmission (TC-SST)			occupant sensors <sup>2</sup>
_	S	Magnesium steering wheel paddle shifters	S	S	Front seat-mounted side airbags <sup>2</sup>
S	_	Sport-tuned suspension	S	S	Roof-mounted curtain airbags for front and outboard rear seats <sup>2</sup>
_	S	Sport-tuned suspension with Eibach® springs and	S	S	Driver's knee airbag <sup>2</sup>
		BILSTEIN® struts	S	S	3-point front seat belts with pretensioners and force limiters
S	S	Super All-Wheel Control (S-AWC)	S	S	Height-adjustable front shoulder belts
S	S	S-AWC mode switch (steering wheel-mounted on GSR)	S	S S	3-point rear seat belts in all three seating positions
S	S	Brembo® brake system, front and rear	S S	S	Lower Anchors and Tethers for Children (LATCH) system
_	S	2-piece front brake rotors with alloy hats	S	S	Tire Pressure Monitoring System (TPMS) Sports ABS with Electronic Brakeforce Distribution (EBD)
S	-	18-inch Enkei® alloy wheels with Silver finish	S	S	Active Stability Control (ASC)
_	S	18-inch BBS® forged alloy wheels with Diamond Black finish	S	S	Active Yaw Control (AYC)
	J	To men bbs longed actor wheels with blamond black innish	S	S	Active Center Differential (ACD)
			S	S	Theft-deterrent engine immobilizer and alarm system
XTE	RIOR		S	S	Emergency trunk release
S	S	Auto-off headlamps with Daytime Running Lights (DRL)	СОМ	FOF	RT AND CONVENIENCE
S	-	Reflector-type halogen headlamps	S	S	Micron air filtration
P	S	Xenon High-Intensity Discharge (HID) headlamps	S	S	Automatic climate control with silver-trimmed dials
S	S	Fog lights	S	S	Rear-seat heating ducts
S	S	Clear tail light clusters with chrome reflectors	S	S	Power windows with auto-up and down driver's window
S	S	UV-blocking windshield and side windows	S	S	Power door locks with security logic
S	S	Dual power sideview mirrors (manual folding)	S	-	Remote keyless entry
S	-	Black grille with black surround	Р	S	FAST-Key electronic keyless entry and starting system
-	S	Graphite Silver grille with chrome surround	ALID	10 /	AND TECHNOLOGY
S	S S	Color-keyed door handles and sideview mirrors			
-		Color-keyed air vents	S	S	140-watt (maximum) Mitsubishi CD/MP3 audio system with
S P	- S	Color-keyed rear spoiler Color-keyed large rear spoiler			six speakers, speed-sensitive volume/equalization and Digital Signal Processor (DSP)
Г	S	Chrome beltline moulding	Р	Р	650-watt (maximum) Rockford Fosgate® high-performance audio
S	S	Aluminum roof, hood and front fender panels			system, nine speakers, including trunk-mounted 10-inch dual-
S	S	Dual exhaust finishers			voice coil subwoofer, speed-sensitive volume/equalization, 6-disc CD changer, Digital Signal Processor (DSP), and PUNCH® control; SIRIUS® Satellite Radio with six months' prepaid subscription
			Р	-	In-dash 6-disc CD changer
	RIOR S	Couleted and with the dark with angle will university and	А	Р	Mitsubishi Multi Communication System; GPS navigation system with 30GB hard disc drive and Digital Music Server
5	5	Sculpted cockpit-style dash with amber illumination and dial-type climate controls	Р	Р	Auxiliary audio input jack
S	S	High-contrast instruments with silver meter bezels	-	S	Steering wheel-mounted audio controls
S	S	2-color multi-information display showing fuel level,	-	S	Bluetooth® hands-free cellular phone interface system with
J	5	TC-SST gear selection and mode, outside temperature, S-AWC status plus driver-selectable screens	ОРТ	ION	voice recognition  PACKAGES
S	S	Tilt steering column			
S	S	Steering wheel-mounted cruise control	0	-	Sight, Sound and Spoiler Package: Xenon HID headlamps with manual leveling; large rear spoiler; FAST-Key electronic entry
S	S	Leather-wrapped sport steering wheel with silver accents			and starting system; 650-watt (maximum) Rockford Fosgate®
S	S	Leather-wrapped shift knob			high-performance audio system; in-dash 6-disc CD changer;
S	S	RECARO® semi-bucket racing seats with fixed head rests			SIRIUS® Satellite Radio with six months' prepaid subscription
S	S	Rear seats with center armrest; cup holders inside armrest	-	0	Technology Package: Mitsubishi Multi Communication System;
S	_	Sports fabric interior			GPS navigation with Diamond Lane Guidance; 30GB hard disc drive with Digital Music Server; in-dash DVD/CD player; multi-
_	S	Leather and sueded seating surfaces			function 7-inch color LCD touchscreen; 650-watt (maximum)
S	-	Geometric printed trim on dash and front doors			Rockford Fosgate® high-performance audio system; SIRIUS®
_	S	Phantom Black trim on dash and front doors	٨	٨	Satellite Radio with six months' prepaid subscription
S	S	Chrome inside door handles	А	Α	Accessory Aero Kit: Front airddam, rear airdam, side skirts, rear spoiler (rear spoiler extension with large spoiler), brake
S	S	Dual covered vanity mirrors			air guides
S	S	Dual map lights	Α	Α	Interior Sport Package: Aluminum shift knob, aluminum
S	S	Front center console with concealed storage under center			emergency brake handle
_	_	armrest and 12-volt power outlet			
S	S	Carpeted, lighted trunk with remote release			
S	S	Carpeted floor mats			S = Standard P = Available in package 0 = Option
-	S	Door scuff plates (front only)			A = Accessory - = Not available

<sup>&</sup>lt;sup>2</sup>Airbags are part of a Supplemental Restraint System (SRS). To decrease the risk of injury from a deploying airbag, always wear your seat belt, sit upright in the middle of the seat, and do not lean against the door. Always place children 12 and under in the rear seat and use appropriate child restraints. Never place a rear-facing infant restraint in the front seat. See your Owner's Manual and instructions provided with your child restraint for additional information.

#### **BUILD YOUR OWN**





**GSR** 

BLACK SPORTS FABRIC GEOMETRIC PRINTED TRIM



Lancer Evolution GSR shown with optional equipment.

## GOT YOU COVERED WARRANTY



7 YEAR / 100,000 M

3 YEAR / 36,000 MILE

<sup>1</sup>Available at extra cost.

Technical data, equipment and options shown are based on the latest information available at the time of printing and are subject to change without notice. Colors may vary due to the printing process. Exterior and interior lights on vehicles shown may be illuminated for illustration purposes only. Vehicles are shown with optional equipment. Not all equipment is available on every model. For complete details about equipment configuration and Mitsubishi Genuine Accessories, please contact your Mitsubishi Retailer. See Mitsubishi Retailer for Limited Warranty and Roadside

#### **COLORS**



GRAPHITE GRAY PEARL / BLACK INTERIOR



APEX SILVER METALLIC / BLACK INTERIOR



OCTANE BLUE PEARL / BLACK INTERIOR (GSR EXCLUSIVE)



RALLY RED METALLIC / BLACK INTERIOR



PHANTOM BLACK PEARL / BLACK INTERIOR (MR EXCLUSIVE1)



WICKED WHITE / BLACK INTERIOR

#### **ACCESSORIES**

Lancer Evolution's available accessories let you make it your own. Plus, when you buy Genuine Mitsubishi Accessories, you know they'll fit right and work right. The following accessories are available from your Mitsubishi Retailer:

- Intercooler pipe
- Front strut tower bar Rear strut tower bar
- Sport muffler
- HDDnavigation system with Digital Music Server
- In-dash 6-disc CD changer
- Audio input cable • Cigar lighter
- Leather seats
- Carpeted floor mats
  - All-weather floor mats
  - Cargo organizer
  - Parking brake grip (aluminum and leather)
- Brake air guide (front) Front airdam


Body side skirts

• 5-speed shift knob

• TC-SST shift knob

(aluminum)

- Rear airdam set • Rear lip spoiler
- Rear spoiler extension (aluminum and leather) • Under-floor air guide
  - License plate frame
  - Mud guards (black
- and aluminum) Side window deflectors
   Wheel locks



PARKING BRAKE GRIP



FRONT AIRDAM



INTERCOOLER PIPE



5 YEAR / UNLIMITED MILE

Assistance terms and conditions.

©2008 Mitsubishi Motors North America, Inc., 6400 Katella Ave., Cypress, CA 90630-0064 mitsubishicars.com 1-888-MITSU2008

