

 RECYCLED
 At Mitsubishi, we believe not all drivers are created equal. So we build our vehicles for a different breed of driver, the fearless ones who take pride in what they drive, and refuse to drive more of the same. It's obvious to us that people who truly want distinctive styling and the latest technology see past the procession of bland imitations. We believe that every vehicle we make should stand for something. Something more than expected. And that's why we don't build Mitsubishi cars for stereotypes. We build them for you.

 MISUBISHICARS.COM
 1.888.MITSU2015
 NATLBR0-15-003

 Image: Content of the state in the state





INTERIOR FEATURES (CONT.)	DE	ES	OPTION PACKAGES	Chrome Package available on DE and ES	
Silver shift panel (CVT only)	_	STD	Navigation Package available on ES	• Fog light garnish	
Gloss black center panel	STD	STD	• MMES Navigation system (replaces std. audio system head unit)	Lower front grille garnish	
nstrument panel silver accent	_	STD	Rearview camera system	 Tailgate garnish 	
Material-color inner door handles	STD	_		• Meter hood garnish	
Chrome-plated front inner door handles	-	STD	Protection Package available on DE and ES		
Driver and passenger sun visors with driver's side vanity mirror, lid and ticket holder	STD	STD	Color-keyed front and rear mudguards	Cargo Package available on DE and ES	
	STD	STD	Rear bumper protector (black)	Cargo mat	
Carpeted floor mats	STD	STD	Scuff plates	• Cargo net	
Fuel lid release lever	STD	STD	Entering Declares qualitable on DE and EQ	LED Illumination Deployee and itable on DE and EQ	
Rear shelf	210	210	Exterior Package available on DE and ES	LED Illumination Package available on DE and ES	
CONVENIENCE FEATURES	DE	ES	Front and rear bumper extensions Side aill extensions	Floor illumination (blue) Constant accords illumination (blue)	
	DE	OPT	Side sill extensions	Center console illumination (blue)	
IMES Navigation system with rearview camera	-		Exhaust finisher	• Room lamp	
40-watt AM/FM/CD/MP3 audio system with 4 speakers	STD	STD	Deale Assist Deale as socilable DE 150	4005000150	
Bluetooth® hands-free phone system	ACC	STD	Park Assist Package available on DE and ES	ACCESSORIES	
JSB port	STD	STD	Front and rear park assist sensors	Bluetooth® handsfree system available on DE	
Steering wheel-mounted cruise control	_	STD		Cargo tray available on DE and ES	
Steering wheel-mounted audio controls	_	STD		Wheel locks available on ES	
Steering wheel-mounted Bluetooth® controls (N/A when combined with Vavigation System)	_	STD		Fog lights available on DE Body side molding (black) available on DE and ES	
AST-Key passive entry system with panic alarm feature	_	STD		Color-keyed body side molding available on DE and ES	
ush button start	_	STD			
eyless entry with panic alarm feature	STD	_	FOOTNOTES		
ower windows	STD	STD	1. Claim based on EPA estimated 40 MPG Combined. Actual mile	age may vary.	
'ower door locks	STD	STD	 Based on EPA highway mileage rating. Actual mileage may vary. iPod® is a registered trademark of Apple Computer, Inc. The Bluetooth® word mark and logos are owned by the Bluetooth SIG, Inc., and any use of such marks by Mitsubishi is under license. 		
2-volt accessory outlet (x1)	STD	STD			
loor center console with cup holders (x3)	STD	STD			
Front door trim with pockets	STD	STD		decrease the risk of injury from a deploying airbag, always wear your seat belt,	
Retractable assist grips (x2)	STD	STD		the door. Always place children 12 and under in the rear seat and use appropriat the front seat. See your Owner's Manual and instructions provided with your child	
Glove box	STD	STD	restraint for additional information.		
SAFETY & SECURITY	DE	ES		n. vith other vehicles. Your actual mileage will vary depending on how you drive and	
Hill Start Assist (HSA) (CVT only)	OPT	OPT	maintain your vehicle.		
Anti-lock Braking System (ABS) with Electronic Brakeforce Distribution (EBD) and brake assist	STD	STD			
Active Stability Control (ASC)	STD	STD			
Fire Pressure Monitoring System (TPMS)	STD	STD			
Side curtain airbags	STD	STD			
Driver's side knee airbag	STD	STD			
dvanced dual-stage front airbags with occupant seat position sensors	STD	STD			
	STD	STD			
Three-point seatbelts	STD	STD			
Height-adjustable front shoulder belts with pretensioner	STD	STD			
LATCH child-restraint system	STD	STD			
Child safety rear door locks		STD			
Anti-theft engine immobilizer	STD	210			

[-] NOT AVAILABLE [STD] STANDARD [OPT] FACTORY PACKAGE FEATURES AND OPTIONS SUBJECT TO CHANGE WITHOUT NOTICE.



Are there parts of your own city you haven't explored? Maybe a road trip or two you've been putting off? Waiting for the perfect time? Well, it's time to start thinking big. Go out and expand your comfort zone. Find your impulsive side. The Mitsubishi Mirage isn't just one of the most affordable cars in the country, it's also one of the most fuel efficient. Which means you can fill it up and put your hard-earned money to use exploring every flea market, karaoke bar, or late-night diner within almost 400 miles of you...yes, on a single tank. So check out the new restaurant on the other side of town. Get living in the 2015 Mirage. It's a small car for a big life.

FIND YOUR OWN LANE. MITSUBISHICARS.COM













DESIGN P.02

ECOLOGY P.06

TECHNOLOGY P.12


SAFETY P.16

SPECIFICATIONS P.20



FUN ISN'T COMPLICATED

It's true, the Mirage was designed for efficiency, but above all, it was designed for fun. Inside and out, Mirage offers a clean and playful design. Its compact size and nimble handling make it ideal for navigating any city. Plus, there's plenty of space to bring along your friends or your stuff — or both. And with eight exciting colors to choose from, Mirage is as playful as your sense of style.



Mirage ES with Navigation Package in Infrared 03

FILL WITH FRIENDS

Despite its compact size, Mirage is capable of accommodating up to five people. How did we manage it? We started by optimizing the layout, finding subtle ways to carve out more room. Next, we optimized certain components of the engine to reduce the amount of space needed in the engine compartment. That allowed us to effectively nudge the cabin's front wall forward. Those small adjustments add up to 103.3 cubic feet of space.

A BIG LIFE DESERVES A BIG VIEW

It stands to reason that a more expansive life leads to a broader perspective. As it happens, Mirage's canopy design offers extra tall windows, which help you gain that perspective with exceptional visibility.


STANDARD REAR SPOILER

Sometimes it's the small details that make the biggest difference. Take this rear spoiler, for example. Sure, it looks cool, but it also enhances aerodynamic performance by reducing air turbulence on the rear of the vehicle.

SPLIT FOLDING REAR SEAT

Adding versatility to hospitality, this convenient feature helps you accommodate large or oddly shaped items in the back. Like, say, a bike or a Great Dane.









RETHINK GREEN

Enjoy efficient performance without the excessive price. By dramatically reducing vehicle weight and by optimizing its aerodynamics, our engineers were able to decrease Mirage's moving resistance and achieve its class-leading combined fuel-efficiency. In fact, it's the most fuel-efficient non-hybrid gasoline car in America, boasting a combined mileage rating of 40 mpg¹. What's more, those big mileage numbers are complemented by a small carbon footprint, as Mirage's CO₂ emissions rating is one of the best in its class².



Mirage ES in Sapphire Blue





SCIENTIFICALLY SLEEK

Don't let a thing like wind slow you down. With the help of computer-aided design software, our designers sculpted a simple, aerodynamic shape that slips easily through the atmosphere. How easily? In a wind tunnel, Mirage's exterior achieved a low 0.28 coefficient of drag.

MITSUBISHI INNOVATIVE VALVE TIMING Electronic control

The Mirage features the latest generation of Mitsubishi Innovative Valve timing Electronic Control (MIVEC). This advanced variable valve-timing system helps maximize fuel efficiency while greatly minimizing smog-forming exhaust emissions.









CONTINUOUSLY VARIABLE Transmission


An advanced Continuously Variable Transmission (CVT) with Idle Neutral Logic helps the engine run as smoothly and efficiently as possible. Because it operates on a pulley system that allows infinite variability between the highest and lowest ratios, the CVT automatically optimizes effective torque on the fly. It's a huge reason why Mirage saves you money at the pump.

1.2-LITER ENGINE

Mirage is equipped with a 1.2-liter 3-cylinder DOHC engine that produces a balanced 74 horsepower and 74 lb.-ft. of torque. Coupled with either a smooth shifting 5-speed manual transmission or an available Continuously Variable Transmission (CVT), this small power plant plays big.

ELECTRIC POWER STEERING

Mirage's Electric Power Steering system not only offers a superior turning radius, but can also improve your gas mileage. Without the burden of a belt-driven hydraulic pump, the engine doesn't have to work as hard and runs more efficiently. Whether you're parking or traveling at freeway speed, the system ensures a predictable and comfortable driving experience.





INNER FULFILLMENT

You'll not only be comforted by the interior features in Mirage, you'll be amazed. In fact, it's one of the most well equipped vehicles in its class. Along with its many high-tech features, you'll also find a wealth of the thoughtful touches, including ergonomically designed driver controls and rich, high-gloss piano black trim on the center console.



TOUCHSCREEN ENTERTAINMENT WITH Navigation

Sometimes a big life needs a little direction. That's why the Mirage ES offers an available touchscreen Mitsubishi Multi Entertainment System (MMES) with navigation. This system features a 7-inch touchscreen that allows control of the navigation feature and the many entertainment options, and several vehicle functions, such as the handy rearview camera.

AUTOMATIC CLIMATE CONTROL

Fussing around with AC controls is so last year. To help keep Mirage's cabin comfy, this standard feature automatically monitors the temperature, fan speed, and air source.

140-WATT AUDIO SYSTEM

Your life deserves an epic soundtrack. The Mirage delivers a 140-watt audio system with 4 speakers. The dynamic system features AM/FM/CD/MP3 capability and USB/iPod® input³.





FAST-KEY SYSTEM

Mirage's available Freehand Advanced Security Transmitter (FAST-Key) makes it feel like you have super powers. Or at least a super advanced set of keys. With FAST-Key you can lock or unlock the front door with the keys tucked safely in your pocket or purse, and also start the engine with the push of a button.

BLUETOOTH® TECHNOLOGY

To help you concentrate on the road ahead, Mirage is equipped with available Bluetooth technology⁴. This advanced feature lets you make phone calls hands-free, and play music from your Bluetooth-enabled phone, iPod[®], or other MP3 player and USB devices.



COMPACT CONFIDENCE

Your wellbeing is always top of mind with our engineers. That's why the small Mirage is so big on safety. It's loaded with active safety features to help you stay out of harm's way and passive safety features to help protect you should trouble prove unavoidable. We believe the unexpected should never catch you unprepared.



REINFORCED IMPACT SAFETY Evolution Body

Utilizing high-tensile steel, Reinforced Impact Safety Evolution (RISE) body engineering provides occupant protection in the event of a collision. RISE combines energyabsorbing front and rear structures with a super-rigid occupant cell, along with reinforcing bars in the doors and energy-absorbing materials in the side pillars.

SEVEN STANDARD AIRBAGS


Mirage features a standard Supplemental Restraint System (SRS) that provides seven airbags, including dual-stage front airbags, front side airbags, side curtain airbags and a driver's knee airbag⁵.

ANTI-LOCK BRAKE SYSTEM

The standard 4-wheel Anti-lock Brake System (ABS) with Electronic Brake-force Distribution (EBD) and Brake Assist is a key active safety feature on Mirage. ABS helps prevent brakes from locking up by pulsing brake pressure to help you stay in control in emergency braking situations.

ACTIVE STABILITY CONTROL AND TRACTION CONTROL

One of the most reassuring advancements ever developed, Active Stability Control (ASC) with Traction Control Logic (TCL), helps drivers maintain control in adverse driving conditions and during emergency maneuvers. Sensors monitor traction and activate the anti-lock braking system when it detects skidding and/or a loss of traction. Applying the brakes on specific wheels, the system helps the vehicle track in the driver's intended direction.



AVAILABLE REARVIEW CAMERA

Don't let anything sneak up on you. Mirage offers an available rearview camera that displays an image of the area directly behind the vehicle on the navigation screen to help prevent you from backing into any surprises.

TIRE PRESSURE MONITOR SYSTEM

Proper tire pressure is always important for safe driving and fuel efficiency. The Tire Pressure Monitoring System (TPMS) evaluates the pressure of the tires and issues a warning if the pressure becomes low.

HILL START ASSIST

When you're accelerating from a standstill on a steep incline, Hill Start Assist (HSA)⁶ helps prevent the vehicle from rolling backward. When activated, the feature holds the brakes for approximately two seconds as you switch from the brake pedal to the accelerator.

10-YEAR/100,000-MILE POWERTRAIN LIMITED WARRANTY

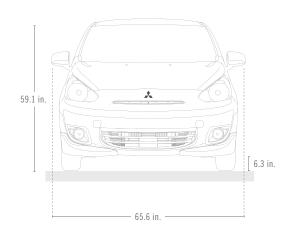
Mirage's 10-year/100,000-mile powertrain limited warranty and roadside assistance is one of the most comprehensive plans in the industry. How can we offer it? Easy. We've been building some of the world's best-engineered automobiles for nearly a century. It's one more way the compact Mirage inspires big confidence.

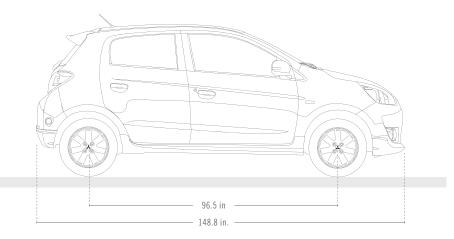
10-year 100,000-mile POWERTRAIN LIMITED WARRANTY



EXTERIOR

MIRAGE



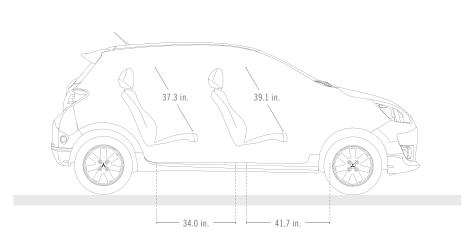


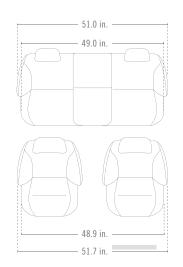
EXTERIOR DIMENSIONS			EXTERIOR DIMENSIONS		
Height	59.1 in.		Length	148.8 in.	
Width	65.6 in.		Wheelbase	96.5 in.	
Ground clearance	6.3 in.		Tread/Track, front	56.3 in.	
			Tread/Track, rear	55.7 in.	
EXTERIOR COLORS	DE	ES	EXTERIOR COLORS	DE	ES
Cloud White	○ 1	○ 2	Kiwi Green	• 1	• 2
Starlight Silver	• 1	• 2	InfraRed	• 1	• 2
Thunder Gray	• 1	• 2	Sapphire Blue	• 1	• 2
Mystic Black	• 1	• 2	Plasma Purple	• 1	• 2

The numbers indicate interior colors / trims available with exterior vehicle color.




MIRAGE





INTERIOR DIMENSIONS	Head Room	Shoulder Room	Leg Room	Hip Room	SAE VOLUME	
Front	39.1 in.	51.7 in.	41.7 in.	48.9 in.	Interior volume	103.3 cubic ft.
Rear	37.3 in.	51.0 in.	34.0 in.	49.0 in.	Passenger volume	86.1 cubic ft.
					Cargo volume – rear seats up	17.2 cubic ft.
					Cargo volume – rear seats down	47.0 cubic ft.

INTERIOR COLORS



1) DE Fabric



WARRANTY See retailer for limited warranty and roadside assistance terms and conditions.

Powertrain	10-year/100,000-mile limited
Basic	5-year/60,000-mile limited
Anti-corrosion/perforation	7-year/100,000-mile
Roadside assistance	5-year/unlimited-mile
	3-year/36,000-mile (i-MiEV only)

Log on to our website and browse our full lineup of new vehicles, get MSRP and customer rebate information and "build" the Mitsubishi that's right for you. The site can help you locate your nearest dealer - or even have a dealer contact you.

The 10-year/100,000-mile Powertrain Limited Warranty applies only to the original owner of new, retailed 2015 models purchased from an authorized Mitsubishi dealer. Subsequent owners receive the balance of the New Vehicle Limited Warranty of 5 years/60,000 miles. Different coverage applies to the Mitsubishi i-MiEV, Lancer RALLIART and Evolution. The Mitsubishi i-MiEV, Lancer RALLIART and Evolution have 3-year/36,000-mile coverage for New Vehicles and 5-year/60,000-mile coverage for Powertrain Limited Warranty.

Technical data, equipment and options shown are based on the latest information available at the time of printing and are subject to change without notice. Colors may vary due to the printing process. Exterior and interior lights on vehicles shown may be illuminated for illustration purposes only. Vehicles are shown with optional equipment. Not all equipment is available on every model. For more complete details about equipment configuration and Mitsubishi Genuine Accessories, please contact your Mitsubishi Retailer.

Mitsubishi Motors North America, Inc. 6400 Katella Ave., Cypress, CA 90630-0064 1-888-MITSU2015

ENGINE	DE	ES	FUEL ECONOMY	DE	ES
	1.2L MIVEC DOHC,	1.2L MIVEC DOHC.	CVT City / Highway / Combined (mpg)	37/ 44/ 40	37/ 44/ 40
уре	12-valve Inline 3-cylinder	12-valve Inline 3-cylinder	5MT City / Highway / Combined (mpg)	34/ 42/ 37	34/ 42/ 37
latariala	Aluminum head/	Aluminum head/	EXTERIOR FEATURES	DE	ES
aterials	Aluminum block	Aluminum block	Halogen headlights	STD	STD
ore x stroke	75.0mm x 90.0mm	75.0mm x 90.0mm	Fog lights	ACC	STD
ompression ratio	10.5:1	10.5:1	High mount rear stop light	STD	STD
splacement	1193cc	1193cc	Lower side air dam	STD	STD
orsepower @ RPM (BHP)	74@6000 rpm	74@6000 rpm	Rear spoiler	STD	STD
rque @ RPM (Ib-ft.)	74@4000 rpm	74@4000 rpm	Color-keyed front and rear bumpers	STD	STD
iel system	ECI-MULTI	ECI-MULTI	Color-keyed folding side-view mirrors	STD	_
			Color-keyed folding side-view mirrors with turn signals	_	STD
RANSMISSION	DE	ES	Color-keyed outer door handles	STD	STD
speed manual transmission	STD	STD	Color-keyed tail gate handle	STD	STD
VEC-III Continuously Variable Transmission (CVT)	OPT	OPT	Front windshield variable intermittent wipers and washers	STD	STD
/T automatic ratios	4.007 - 0.550	4.007 - 0.550	Rear intermittent wiper	STD	STD
ont wheel drive (FWD)	STD	STD	Power side-view mirrors	STD	STD
			Rear window defroster with timer	STD	STD
USPENSION	DE	ES	Laminated windshield	STD	STD
	MacPherson type strut	MacPherson type strut with stabilizer bar	14" steel wheels with wheel covers	STD	_
Front	with stabilizer bar		14" alloy wheels	_	STD
Rear	Torsion beam	Torsion beam	Space saver temporary spare tire	STD	STD
			Door sash black out	STD	STD
TEERING	DE	ES	Short pole antenna	STD	STD
pe	Rack-and-pinion, Electric Power Assist	Rack-and-pinion, Electric Power Assist	INTERIOR FEATURES	DE	ES
ırn circle - curb to curb (ft)	30.2 ft.	30.2 ft.	Speedometer/ tachometer gauge cluster	STD	STD
		oole itti	ECO status indicator light	STD	STD
RAKES/ TIRES/ WHEELS	DE	ES	Front room light	STD	STD
ont	Ventilated disc	Ventilated disc	Cargo light	STD	STD
ear	Drum brake	Drum brake	4-way adjustable driver's and front passenger seat	STD	_
nti-lock brakes	STD	STD	6-way adjustable driver's seat; 4-way adjustable front passenger seat	_	STD
			Split folding high-back rear seat	STD	STD
/heels	14 in. steel with covers	14 in. aluminum alloy	Rear seat head restraints (x2)	STD	STD
ires	165/65R14	165/65R14	Automatic air condition climate control	STD	STD
			Micron air filtration	STD	STD
APACITIES	DE	ES	Rear heater floor ducts	STD	STD
assenger seating	5	5	Chrome accents for HVAC	STD	STD
Iel	9.2 gallons	9.2 gallons	Leather-wrapped steering wheel	_	STD
	2	-	Urethane steering wheel	STD	_
VEIGHTS	DE	ES	Tilt steering wheel	STD	STD
WWR (5MT/CVT)	2,910 lbs / 3,020 lbs	2,910 lbs / 3,020 lbs	Silver painted meter bezel	_	STD
Curb weight (5MT/CVT)	1,973 lbs / 2,029 lbs	1,996 lbs / 2,051 lbs	Leather-wrapped shift knob with silver accent		STD