





FEATURED MODEL. BMW X1 xDRIVE20i xLINE:


BMW TwinPower Turbo four-cylinder petrol engine, 192hp (141kW), 19" light alloy Y-spoke style 580 wheels in Bicolour, Storm Bay metallic paint, Sport seats, Dakota leather in Oyster with Grey highlight, Fine Oak matt wood interior trim with Pearl Chrome finisher.



"THE BMW X1 IS ONE OF THE BEST FAMILY SUVS AROUND. IT'S VERY POLISHED INSIDE, WITH A CLASSY INTERIOR THAT OFFERS PLENTY OF SPACE, AND IT'S GREAT TO DRIVE, TOO."

What Car? <u>Read the full review</u>





FOR THE EVERY DAY. FOR EVERY JOURNEY. SPACE TO AMAZE.





M SPORT.

In addition / replacement to SE models EXTERIOR

- 18" M light alloy Double-spoke style 570 M wheels
- Exterior mirrors electrically folding with anti-dazzle
- Exterior trim, High-gloss Shadowline
- Roof rails, High-gloss Shadowline
- Kidney grille, Chrome with 14 Black vertical bars
- M aerodynamic bodystyling, comprising:
 - Body colour wheel arch trims and side sills
 - Front bumper with enlarged air intakes

INTERIOR

- Seat heating, front
- Sport seats, front
- Dakota leather upholstery
- Extended LED lighting
- Headlining, Anthracite
- Interior trim, Aluminium Hexagon with Estoril Blue finisher
- M Sport leather steering wheel in Nappa leather
- Remote key with M Sport-specific detailing
- Door sill finishers with M designation, front
- Contrast stitching on centre console in Blue, Silver, Grey or Brown to match seat upholstery

E II II

SAFETY & TECHNOLOGY

M Sport suspension (excludes xDrive25e)





XLINE.

In addition / replacement to SE models EXTERIOR

- 18" light alloy Y-spoke style 579 wheels, Bicolour
- Exterior mirrors electrically folding with anti-dazzle
- Exterior trim, Satin Aluminium
- Roof rails, Satin Aluminium
- Kidney grille with 14 matt Aluminium fronted (with Black matt sides) vertical bars
- Front air inlets in Black matt with Silver matt finisher

INTERIOR

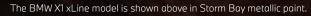
- Seat heating, front
- Dakota leather upholstery with perforation and contrast stitching
- Extended lighting
- Interior trim, High-gloss Black with Pearl Chrome finisher
- LED ambient lighting in door trim
- Remote control with integrated key, with Pearl Chrome highlight
- Exclusive door sill finishers with BMW designation, front
- Contrast stitching on instrument panel in Silver, Grey or Brown to match seat upholstery

CON ADIAD

Stainless steel insert on loading edge in luggage compartment

SAFETY & TECHNOLOGY

LED headlights





~

MoYX 5051

SPORT.



SPORT.

In addition / replacement to SE models EXTERIOR

- 18" light alloy Double-spoke style 578 wheels, Jet Black
- Exterior trim, High-gloss Shadowline
- Roof rails, High-gloss Shadowline
- Front air inlets with High-gloss Black finisher
- Front bumper underbody protection
- Kidney grille, Chrome with 14 Black vertical bars
- Rear bumper underbody protection in Body colour with High-gloss Black insert
- Sill cover with Body colour insert

INTERIOR

- Sport seats, front
- Nivala cloth / Sensatec upholstery
- Interior trim, High-gloss Black with Pearl Chrome finisher
- Contrast stitching on instrument panel to match seat upholstery highlight stitching
- Exclusive door sill finishers with BMW designation, front
- LED ambient lighting in door trim
- Remote control with integrated key, with Pearl Chrome highlight



×7



EXTERIOR

- 17" light alloy V-spoke style 560 wheels
- Roof rails, Black
- Dynamic brake lights
- Exhaust tailpipe Chrome, twin, round, left and right split (sDrive20i / xDrive20i / sDrive18d / xDrive18d / xDrive20d only)
- Exhaust tailpipe Chrome, single, round, left (sDrive18i only)
- Exterior mirrors, electrically-adjustable
- Front and rear underbody protection
- Kidney grille, Chrome with 14 Black vertical bars

INTERIOR

- Air conditioning, automatic with two-zone control
- Grid cloth upholstery
- Interior trim, Oxide Silver
- 40:20:40 manually split-folding rear seat
- Electrically-operated parking brake
- Rear-view mirror automatically dimming
- Automatic tailgate
- Extended storage
- Sport multi-function leather steering wheel, three-spoke
- Start-Stop button with Comfort Go keyless engine start and Auto Start-Stop deactivation button

- AUDIO & COMMUNICATION
- Bluetooth hands-free facility with USB audio interface
- DAB digital radio

SAFETY & TECHNOLOGY

- Apple CarPlay[®] preparation
- BMW ConnectedDrive Services, comprising:
 - BMW Emergency Call
- BMW Navigation System with 8.8" touch display
- BMW Online Services
- BMW TeleServices
- Real Time Traffic Information (RTTI)
- Remote Services
- Cruise control with braking function
- LED headlights
- LED foglights, front
- Park Assist
- Park Distance Control (PDC), front and rear
- Rain sensor with automatic headlights
- Drive Performance Control

Shishneshi

- Active Guard, featuring forward vehicle collision warning
- Seven-speed Sport Dual-clutch automatic transmission with steering wheel paddles (sDrive20i only)
- Six-speed manual transmission (sDrive18i / sDrive18d / xDrive18d only)
- Sport automatic transmission (xDrive20d / xDrive20i only)





THE NEW BMW X1 xDRIVE25e.

Featuring innovative BMW eDrive and EfficientDynamics technologies, the BMW X1 xDrive25e provides impressive levels of performance and efficiency. Offering the best of both worlds, this Plug-in Hybrid Electric Vehicle (PHEV) combines a powerful petrol engine with an electric motor that is powered by a lithium-ion battery, overall providing an exceptional pure electric driving range with the flexibility of a combustion engine. The BMW X1 xDrive25e is everything you would expect from a BMW and more, with electrifying driving pleasure, this represents the future of the Ultimate Driving Machine.

The BMW X1 xDrive25e – plug into the future today.




Pure electric range of 31.1-32.3 miles (50-52km)*



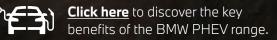
Charging time 0-80% in <2.4 hours (based on a current of 16A)^

The new BMW X1 xDrive25e M Sport is shown above in Mineral White metallic paint. ^ = Dependent on the local electricity infrastructure. Charging time corresponds to a charge of 80% of maximum capacity and based on a single-phase supply current of max 32A. * = These figures were obtained using a combination of battery power and fuel. The BMW X1 xDrive25e is a Plug-in Hybrid Electric Vehicle requiring mains electricity for charging. Figures shown are for comparability purposes. Only compare fuel consumption, CO₂ and electric range figures with other cars tested to the same technical procedures. These figures may not reflect real life driving results, which will depend upon a number of factors including, accessories fitted (post-registration), variations in weather, driving styles and vehicle load. The CO₂ figures have been determined according to the WLTP test. The CO₂ figures were previously based on the NEDC equivalent.





Low CO₂ emissions from 43-40g/km*



THE NEW BMW X1 xDRIVE25e.

Featuring innovative BMW eDrive and EfficientDynamics technologies, the BMW X1 xDrive25e provides impressive levels of performance and efficiency. Offering the best of both worlds, this Plug-in Hybrid Electric Vehicle (PHEV) combines a powerful petrol engine with an electric motor that is powered by a lithium-ion battery, overall providing an exceptional pure electric driving range with the flexibility of a combustion engine. The BMW X1 xDrive25e is everything you would expect from a BMW and more, with electrifying driving pleasure, this represents the future of the Ultimate Driving Machine.

The BMW X1 xDrive25e – plug into the future today.





Pure electric range of 50-52km*

Charging time 0-80% in <2.4 hours (based on a current of 16A)^

In addition / replacement to SE models **EXTERIOR**

- eDrive exterior sound
- Illuminated charging socket with visual display of charge status

INTERIOR

- Pre-conditioning of interior via BMW Remote app or setting time within iDrive menu
- eDrive-specific displays in instrument cluster

SAFETY & TECHNOLOGY


- xDrive electric drive, after activation of the electric motor
- Connected eDrive Services
- eDrive Button activates AUTO eDrive, MAX eDrive and SAVE BATTERY modes
- BMW TwinPower Turbo three-cylinder petrol engine
 - Double VANOS
- High-precision injection

BATTERY & CHARGING

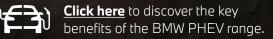
- AC Fast charge cable
- Charger Cable, 5 metres in length
- Connected eDrive Services
- Lithium-ion high-voltage battery

The new BMW X1 xDrive25e M Sport is shown above in Mineral White metallic paint. ^ = Dependent on the local electricity infrastructure. Charging time corresponds to a charge of 80% of maximum capacity and based on a single-phase supply current of max 32A. * = These figures were obtained using a combination of battery power and fuel. The BMW X1 xDrive25e is a Plug-in Hybrid Electric Vehicle requiring mains electricity for charging. Figures shown are for comparability purposes. Only compare fuel consumption, CO2 and electric range figures with other cars tested to the same technical procedures. These figures may not reflect real life driving results, which will depend upon a number of factors including, accessories fitted (post-registration), variations in weather, driving styles and vehicle load. The CO₂ figures have been determined according to the WLTP test. The CO₂ figures were previously based on the NEDC equivalent.





Low CO₂ emissions from 43-40g/km*




Standard equipment Optional equipment

EXTERIOR COLOURS.

ALL MODELS.







Non-metallic Jet Black



Metallic Mineral White



Metallic Black Sapphire



Metallic Mineral Grey


EXCLUSIVELY FOR SE, SPORT & XLINE.



Metallic Phytonic Blue



Metallic Cashmere Silver

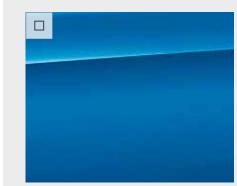


Metallic Glacier Silver



Metallic Sparkling Brown







Metallic Misano Blue

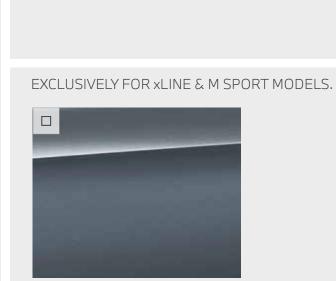


Metallic Sunset Orange







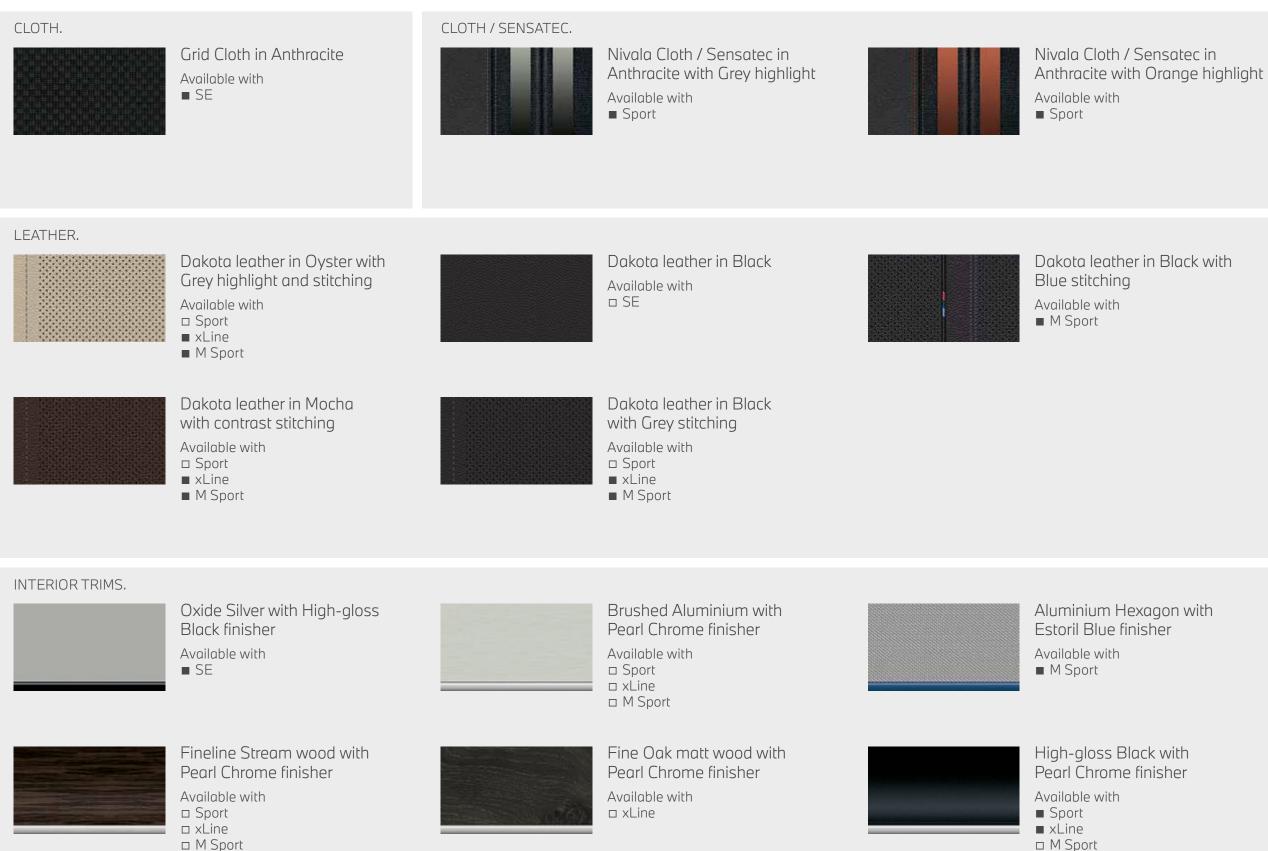




EXCLUSIVELY FOR M SPORT MODELS.

BMW Individual Storm Bay metallic

UPHOLSTERY & INTERIOR TRIMS.



PACKAGES.

Optional packages offer an attractive combination of the most popular options at a reduced (combined) cost and will enhance any journey in the BMW X1.

TECH PACK I.

Adaptive LED headlights
 Enhanced Bluetooth with wireless charging
 Reversing Assist camera



M SPORT PLUS PACK.

- 19" M light alloy Double-spoke style 816 M wheels, Bicolour
- Loudspeaker system harman/kardon
 M seat belts
- M Sport braking system (excludes xDrive25e)
 M Sport steering (excludes xDrive25e)
 Sun protection glass

COMFORT PACK I.

Extended lighting
 Exterior mirrors with automatic anti-dazzle
 Seat heating for the driver and front passenger

TECH PACK II.

BMW Navigation Plus

Head-up Display



COMFORT PACK II.

Comfort Access
 Seat adjustment – front, electric with driver memory
 Steering wheel heating










OPTIONAL EQUIPMENT HIGHLIGHTS.



Only available as part of the Tech Pack II. Display of full content is dependent on optional equipment ordered.

The Head-up Display projects information relevant to the journey onto the windscreen directly into

information such as the current speed, navigation

directions, driver assistance and entertainment lists.

the driver's field of vision. The display includes

EXTERIOR MIRRORS – ELECTICALLY-FOLDING WITH ANTI-DAZZLE.

HEAD-UP DISPLAY.

The exterior mirrors are electrically folding, with the mirror on the driver's side also featuring an automatic anti-dazzle function. The front passenger's exterior mirror features an automatic dipping parking function when reverse gear is engaged. Mirror heating, mirror memory.

Available as part of the Comfort Pack I for SE and Sport models. Standard for xLine and M Sport models.

PANORAMIC GLASS SUNROOF.

The Panoramic glass sunroof has an automatic integral wind deflector, heat-reflecting glass for sun protection and an independently-sliding headlining panel (colour matched to headlining).

12 speakers optimally designed to suit the interior's sound characteristics, it guarantees an exceptional music experience. Tweeters and subwoofers deliver a

brilliant, powerful range of sound.

LOUDSPEAKER SYSTEM - HARMAN/

The harman/kardon loudspeaker system has a

360W amplifier and multi-channel capability. With

BMW NAVIGATION PLUS.

KARDON.

BMW Navigation Plus features a 10.25" Touch Display and instrument cluster with 5.7" TFT display. Operation is via the iDrive Controller, direct selection buttons, six or eight programmable favourites buttons, Voice Control or the Touch function on the Control Display.



Only available as part of the Tech Pack II.

EXTENDED LIGHTING.

Extended lighting includes various LED light sources, both interior and exterior, for extra convenience and interior ambience. The colour of lights on certain parts of the interior of the vehicle can be changed.

TOWBAR, DETACHABLE.

The detachable towbar can also be concealed. It has a 13-pin European-style trailer socket and convertor/ adapter to 7-pin. Includes Trailer Stability Control.



Available as part of the Comfort Pack I for SE and Sport models. Standard for xLine and M Sport models.

STEERING WHEEL HEATING.

At the touch of a button, the Steering wheel heating quickly warms up the rim to a pleasant temperature.



Only available as part of the Comfort Pack II.





WHEELS & TYRES.

19" LIGHT ALLOY M DOUBLE-SPOKE STYLE 816 M WHEELS, BICOLOUR.

19" light alloy M Double-spoke style 816 M wheels, Bicolour, $8 J \times 19$ with 225/45 R19 tyres.

Optionally available on M Sport models.

19" LIGHT ALLOY Y-SPOKE

19" light alloy Y-spoke style 580

wheels, Bicolour, 8 J x 19 with

STYLE 580 WHEELS,

BICOLOUR.

225/45 R19 tyres.



18" LIGHT ALLOY Y-SPOKE STYLE 579 WHEELS, BICOLOUR.

18" light alloy Y-spoke style 579 wheels, Bicolour, 7.5 J x 18 with 225/50 R18 tyres.

Standard for xLine models.

18" LIGHT ALLOY DOUBLE-SPOKE STYLE 578 WHEELS, JET BLACK.

18" light alloy Double-spoke style 578 wheels, Jet Black, 7.5 J x 18 with 225/50 R18 tyres.

18" LIGHT ALLOY Y-SPOKE STYLE 566 WHEELS.

18" light alloy Y-spoke style 566 wheels, 7.5 J x 18 with 225/50 R18 tyres.

Optionally available on xLine models.

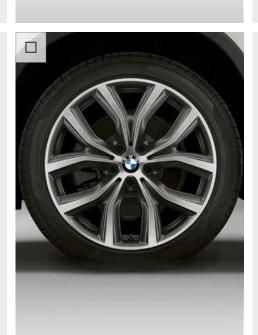
17" LIGHT ALLOY DOUBLE-SPOKE STYLE 564 WHEELS.

17" light alloy Double-spoke style 564 wheels, 7.5 J x 17 with 225/55 R17 tyres.

Optionally available on xLine models.

19" LIGHT ALLOY Y-SPOKE STYLE 511 WHEELS.

19" light alloy Y-spoke style 511 wheels, 8 J x 19 with 225/45 R19 tyres.



Standard on Sport models.

18" M LIGHT ALLOY DOUBLE-SPOKE STYLE 570 M WHEELS.

18" M light alloy Double-spoke style 570 M wheels, Bicolour, 7.5 J x 18 with 225/50 R18 tyres.



Optionally available on SE models.

17" LIGHT ALLOY V-SPOKE STYLE 560 WHEELS.

17" light alloy V-spoke style 560 wheels, 7.5 J x 17 with 225/55 R17 tyres.

Optionally available on Sport models.

Standard on M Sport models.

Standard on SE models.



GENUINE BMW ACCESSORIES.



ROOF BOX, BLACK.

This contemporary roof box in Black with titanium silver side trims has a 520-litre capacity and fits all BMW roof rack systems. It can be opened from both sides and features triple central locking on each side which makes it easy to load and provides anti-theft locking. Roof boxes in other sizes are also available. Roof rails required for use.



UNIVERSAL HOLDER FOR TABLETS.

The universal holder is adjustable in terms of size and it is snapped into position into the basic carrier of the Travel & Comfort System that is available separately. It provides a secure hold for a wide range of Apple and Samsung tablets from 7" to 11" with Travel & Comfort tablet safety case. It can be rotated through 360°, tilted and fixed in the desired position.

20" M LIGHT ALLOY DOUBLE-SPOKE STYLE 717 M WHEELS.

The high-quality 20" M light alloy Double-spoke 717 M wheels are designed in matt Jet Black, weightoptimised with flow forming and with M logo. TPMS summer complete wheel set with run-flat tyres, wheel size 8J x 20 with tyre size 225/40 R20 94Y RSC.

INTERIOR MIRROR WITH INTEGRATED GARAGE DOOR OPENER.

This innovative vehicle interior mirror incorporates an adaptive universal remote control for up to three garage doors and property gates.





LUGGAGE COMPARTMENT MAT.

Anti-slip, water-resistant mat for protecting the

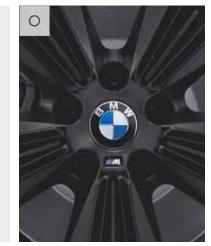
with stainless steel inlay matching the interior.

luggage compartment from dirt and moisture. In Black



FLOATING HUB CAP.

The Floating Hub Cap consists of the BMW logo that does not turn with the wheel but instead remains level.



FLOOR MATS. Precisely fitting protection against moisture and dirt in the front footwell. Featuring a black design, they perfectly complement the interior.

Discover the all-round innovative solutions on offer in many categories: exterior, interior, communication & information and transport & luggage compartment. Your BMW Retailer will be happy to advise you and provide information about the entire range of Genuine BMW Accessories. For further information, please visit www.bmw.ie/en/topics/owners/bmw-service-parts-accessories



O Accessories

TECHNICAL INFORMATION.

PETROL & PLUG-IN HYBRID ELECTRIC VEHICLES

sDrive18i Sport	sDrive18i xLine sDrive18i M Sport	sDrive20i SE sDrive20i Sport	sDrive20i xLine sDrive20i M Sport	xDrive20i SE xDrive20i Sport	xDrive20i xLine	xDrive20i M Sport xDrive25e Sport	xDrive25e xLine	xDrive25e M Sport
-----------------	--------------------------------------	---------------------------------	--------------------------------------	---------------------------------	-----------------	--------------------------------------	-----------------	-------------------

Power output (hp)	140	140	140	140	192	192	192	192	192	192	192	192	220^	220^	220^
0-62mph / 0-100km/h (secs)	9.7 (9.7)	9.7 (9.7)	9.7 (9.7)	9.7 (9.7)	(7.7)	(7.7)	(7.7)	(7.7)	(7.4)	(7.4)	(7.4)	(7.4)	(6.9)	(6.9)	(6.9)
Fuel consumption - combined (mpg)*	41.5-42.8 (40.9-42.2)	41.5-42.8 (40.9-41.5)	41.5-42.8 (40.4-41.5)	41.5-42.8 (40.9-41.5)	(39.8-40.9)	(39.8-40.9)	(39.8-40.9)	(39.8-40.9)	(37.7-38.7)	(37.7-38.7)	(37.2-38.2)	(37.7-38.7)	(148.7- 166.2)**	(148.7- 156.9)**	(148.7- 156.9)**
Fuel consumption - combined (I/100km)*	6.8-6.6 (6.9-6.7)	6.8-6.6 (6.9-6.7)	6.8-6.6 (7.0-6.8)	6.8-6.6 (7.0-6.8)	(7.1-6.9)	(7.1-6.9)	(7.1-6.9)	(7.1-6.9)	(7.5-7.3)	(7.5-7.3)	(7.6-7.4)	(7.5-7.3)	(1.9-1.7)**	(1.9-1.8)**	(1.9-1.8)**
CO ₂ emissions - combined (g/km)*	153-149 (157-152)	154-150 (158-153)	155-150 (158-154)	154-150 (158-153)	(160-156)	(161-157)	(162-157)	(161-157)	(170-166)	(171-167)	(172-167)	(171-167)	(42-40)**	(43-40)**	(42-41)**
Electric energy consumption - weighted combined (miles/kWh)*	-	-	-	-	-	-	-	-	-	-	-	-	(4.0-4.1)	(4.0-4.1)	(4.0-4.1)
Electric energy consumption - weighted combined (km/kWh)*	-	-	-	-	-	-	-	-	-	-	-	-	(15.3-15.0)	(15.3-15.1)	(15.3-15.1)
Equivalent all-electric range (miles)*	-	-	-	-	-	-	-	_	-	-	-	-	(31.132.3)	(31.1-32.3)	(31.1-32.3)
Equivalent all electric range (km)*	-	-	-	-	-	-	-	-	-	-	-	-	(50.0-52.0)	(50.0-52.0)	(50.0-52.0)

* = For Plug-in Hybrid Electric Vehicles these figures were obtained using a combination of battery power and fuel. Plug-in Hybrid Electric Vehicles require mains electricity for charging. Figures shown are for comparability purposes. Only compare fuel consumption, CO₂ and electric range figures with other cars tested to the same technical procedures. These figures may not reflect real life driving results, which will depend upon a number of factors including the starting charge of the battery, accessories fitted (post-registration), variations in weather, driving styles and vehicle load. The CO₂ figures shown above have been determined according to the WLTP test. The CO₂ figures were previously based on the NEDC equivalent. ** = Figures are weighted combined. ^ = Combined power from Petrol and Electric engines. Figures in () apply to cars with automatic transmission.

TECHNICAL INFORMATION.

DIESEL

sDrive18d S sDrive18d S sDrive18d S sDrive18d S sDrive18d S

Power output (hp)	150	150	150	150	150	150	150	150	190	190	190	190
0-62mph / 0-100km/h (secs)	9.3 (9.4)	9.3 (9.4)	9.3 (9.4)	9.3 (9.4)	9.3 (9.4)	9.3 (9.4)	9.3 (9.4)	9.3 (9.4)	(7.8)	(7.8)	(7.8)	(7.8)
Fuel consumption - combined (mpg)*	54.3-55.4 (51.4-52.3)	53.3-55.4 (51.4-52.3)	53.3-55.4 (50.4-52.3)	53.3-55.4 (51.4-52.3)	49.6-51.4 (48.7-50.4)	49.6-50.4 (48.7-50.4)	49.6-50.4 (48.7-49.6)	49.6-50.4 (48.7-49.6)	(48.7-49.6)	(48.7-49.6)	(48.7-49.6)	(48.7-49.6)
Fuel consumption - combined (I/100km)*	5.2-5.1 (5.5-5.4)	5.3-5.1 (5.5-5.4)	5.3-5.1 (5.6-5.4)	5.3-5.1 (5.5-5.4)	5.7-5.5 (5.8-5.6)	5.7-5.6 (5.8-5.6)	5.7-5.6 (5.8-5.7)	5.7-5.6 (5.8-5.7)	(5.8-5.7)	(5.8-5.7)	(5.8-5.7)	(5.8-5.7)
CO ₂ emissions - combined (g/km)*	137-133 (144-140)	137-134 (145-141)	138-134 (145-141)	138-134 (145-141)	149-145 (151-147)	150-146 (152-148)	150-146 (152-148)	150-146 (152-148)	(152-148)	(153-149)	(153-149)	(153-149)

* = For Plug-in Hybrid Electric Vehicles these figures were obtained using a combination of battery power and fuel. Plug-in Hybrid Electric Vehicles require mains electricity for charging. Figures shown are for comparability purposes. Only compare fuel consumption, CO₂ and electric range figures with other cars tested to the same technical procedures. These figures may not reflect real life driving results, which will depend upon a number of factors including the starting charge of the battery, accessories fitted (post-registration), variations in weather, driving styles and vehicle load. The CO₂ figures shown above have been determined according to the WLTP test. The CO₂ figures were previously based on the NEDC equivalent.

OPTIONAL EQUIPMENT.



BMW EFFICIENT DYNAMICS

Auto Start-Stop																		
Brake Energy Regeneration																		
ECO PRO mode																		
Lightweight Engineering																		
Optimum Shift Indicator					-	-	-	-	-	-	-	-	-	-	-			
Individual BMW EfficientDynamics features may be excluded, de	pending on the optional equ	Jipment	chosen. `	Your BM	W Retaile	er will be	pleased	d to provi	ide you v	with mor	e informa	ation.	_					

PAINTWORK

Non-metallic Available in Alpine White or Jet Black ¹	•	•	•	-	•	•	•	-	•	-	•	•	•	•	•		•	•	-	•	
Metallic Available in Black Sapphire, Cashmere Silver ¹ , Glacier Silver ¹ , Mineral Grey, Mineral White, Misano Blue ² , Phytonic Blue ¹ , Sparkling Brown ¹ or Sunset Orange ¹																					
BMW Individual Available in Storm Bay metallic	-	-			-	-			-	-			-			-	-			-	

UPHOLSTERY

Grid cloth Available in Anthracite		-	-	-	•	-	-	-	•	-	-	-	-	-	-		-	-	-	•
Nivala cloth / Sensatec Available in Anthracite with Grey highlight or Anthracite with Orange highlight	-	•	-	-	-	•	-	-	-	•	-	-	•	-	-	-	-	-	-	-
Dakota leather ³ – SE models Available in Black		-	-	-		-	-	-		-	-	-	-	-	-		-	-	-	
– Sport models Available in Black with Grey stitching, Mocha with contrast stitching or Oyster with Grey highlight and stitching	-		-	-	-		-	-	-		-	-		-	-	-		-	-	-
– xLine models Available in Black with Grey stitching, Mocha with contrast stitching or Oyster with Grey highlight and stitching	-	-	•	-	-	-		-	-	-		-	-		-	-	-		-	-
– M Sport models Available in Black with Blue stitching, Black with Grey stitching, Mocha with contrast stitching or Oyster with Grey highlight and stitching	-	-	-		-	-	-		-	-	-		-	-		-	-	-		-

xDrive18d Sport	xDrive18d xLine	xDrive18d M Sport	xDrive20d SE	xDrive20d Sport	xDrive20d xLine	xDrive20d M Sport
			_			
				-		
			-			
	•				-	-
-	-	-				
-			-	-		
-	-	-	•	-	-	-
	-	-	-	-	-	-
-	-	-		-	-	-
	-	-	-		-	-
-	•	-	-	-		-

-

-

ers Mt ^e 927	/e18i		sDrive18i xLine	sDrive18i M Sport	sDrive20i SE	sDrive20i Sport	sDrive20i xLine	sDrive20i M Sport	xDrive20i SE	xDrive20i Sport	xDrive20i xLine	xDrive20i M Sport	xDrive25e Sport	xDrive25e xLine	xDrive25e M Sport	sDrive18d SE	sDrive18d Sport	sDrive18d xLine	sDrive18d M Sport	xDrive18d SE	xDrive18d Sport	xDrive18d xLine	xDrive18d M Sport	xDrive20d SE	xDrive20d Sport	xDrive20d xLine	xDrive20d M Sport	
-------------------------	-------	--	-----------------	-------------------	--------------	-----------------	-----------------	-------------------	--------------	-----------------	-----------------	-------------------	-----------------	-----------------	-------------------	--------------	-----------------	-----------------	-------------------	--------------	-----------------	-----------------	-------------------	--------------	-----------------	-----------------	-------------------	--

PACKAGES

Comfort Pack I						-	-			_	_		-	_			-	-			-	_			_
Comprises: – Extended lighting – Exterior mirrors – electrically-folding with anti-dazzle – Seat heating, front																									
Comfort Pack II Comprises: – Comfort Access – Seat adjustment – front, electric with driver memory – Steering wheel heating																									
M Sport Plus Pack	-	-	-	-	-	-		-	-	-		-	-	-	-	-	-		-	-	-		-	-	-
Comprises: – 19" M Double-spoke style 816 M wheels, Bicolour – Loudspeaker system – harman/kardon – M seat belts – M Sport braking system ^{1, 2} – M Sport steering ² – Sun protection glass												-	-												
Tech Pack I Comprises: – Adaptive LED headlights – Enhanced Bluetooth with wireless charging – Reversing Assist camera																									
Tech Pack II Comprises: – BMW Navigation Plus – Head-up Display																									

INTERIOR TRIMS

Aluminium Hexagon with Estoril Blue finisher	-	-	-		-	-	-		-	-	-		-	-		-	-	-		-	-	-		-	-	-	
Brushed Aluminium with Pearl Chrome finisher	-			-	-			-	-			-			-	-			-	-			-	-			-
	-	-	-		-	-	-		-	-	-		-	-		-	-	-		-	-	-		-	-	-	
Fine Oak matt wood with Pearl Chrome finisher	-	-		-	-	-		-	-	-		-	-		-	-	-		-	-	-		-	-	-		-
Fineline Stream wood with Pearl Chrome finisher	-			-	-			-	-			-			-	-			-	-			-	-			-
	-	-	-		-	-	-		-	-	-		-	-		-	-	-		-	-	-		-	-	-	
High-gloss Black with Pearl Chrome finisher	-				-				-							-				-				-			
Oxide Silver with Black, High-gloss finisher		-	-	-		-	-	-		-	-	-	-	-	-		-	-	-		-	-	-		-	-	-

TRANSMISSIONS

Automatic transmission	-	-	-	-	-	-	-	-	-	-	-	-				-	-	-	-	-	-	-	-	-	-	-	-
Dual-clutch automatic transmission					-	-	-	-	-	-	-	-	-	-	-	-	-	-	-	-	-	-	-	-	-	-	-
Sport automatic transmission	-	-	-	-	-	-	-	-					-	-	-												
Sport Dual-clutch automatic transmission	-	-	-	-					-	-	-	-	-	-	-	-	-	-	-	-	-	-	-	-	-	-	-

	sDrive18i SE	sDrive18i Sport	sDrive18i xLine	sDrive18i M Sport	sDrive20i SE	sDrive20i Sport	sDrive20i xLine	sDrive20i M Sport	xDrive20i SE	xDrive20i Sport	xDrive20i xLine	xDrive20i M Sport	xDrive25e Sport	xDrive25e xLine	xDrive25e M Sport	sDrive18d SE	sDrive18d Sport	sDrive18d xLine	sDrive18d M Sport	xDrive18d SE	xDrive18d Sport	xDrive18d xLine	xDrive18d M Sport	xDrive20d SE	xDrive20d Sport	xDrive20d xLine
SAFETY AND TECHNOLOGY																										
Active Cruise Control with Stop&Go function Only with Driving Assistant Plus + Sport automatic transmission																										
Driving Assistant Plus Comprises: – Active Cruise Control with Stop&Go function – Front Collision Warning – High-beam Assistant – Lane Departure Warning – Speed Limit Information – Traffic Jam Assist Only with Automatic transmission																										
Larger fuel tank capacity Increased to 61 litres					-	-	-	-	•	•	-	•	-	-	-											
Lumbar support, front																										
Space saver wheel with car jack Not with M Sport braking system													-	-	-											
Traffic Jam Assist Only with Driving Assistant Plus + Automatic transmission																										
SEATS																										
Seat heating, front Included within Comfort Pack I			•	•			•	•			•	•		•	•				•			•	-			•
Sliding rear seat bench													-	-	-											
Sport seats, front	-				-				-							-				-				-		
EXTERIOR EQUIPMENT																										
Bike rack preparation Not with Towbar, detachable																										
Exterior trim, Satin Aluminium	-				-				-							-				-				-		
Exterior trim, High-gloss Shadowline	-	•			-				-							-				-				-		
Exterior mirrors – electrically-folding with anti-dazzle Included within Comfort Pack I			-				•	•			•			•					-				•			
Roof rails, High-gloss Shadowline Not with Roof rails, Black / Roof rails, Satin Aluminium	-				-			•	-				-			-	-		-	-	-		-	-	-	
Roof rails, Satin Aluminium Not with Roof rails, Black / Roof rails, High-gloss Shadowline	-		-		-		•		-		•					-		•		-		•		-		•

INTERIOR EQUIPMENT	sDrive18i SE	sDrive18i Sport	sDrive18i xLine	sDrive18i M Sport	sDrive20i SE	sDrive20i Sport	sDrive20i xLine	sDrive20i M Sport	xDrive20i SE	xDrive20i Sport	xDrive20i xLine	xDrive20i M Sport	xDrive25e Sport	xDrive25e xLine	xDrive25e M Sport	sDrive18d SE	sDrive18d Sport	sDrive18d xLine	sDrive18d M Sport	xDrive18d SE	xDrive18d Sport	xDrive18d xLine	xDrive18d M Sport	xDrive20d SE	xDrive20d Sport	xDrive20d xLine	xDrive20d M Sport
Extended lighting							•	•																		•	
Included within Comfort Pack I Luggage compartment separating net																											
Panoramic glass sunroof																											
Sun protection glass																											
Included within M Sport Plus Pack																											
Included within M Sport Plus Pack	•	-			-	-	-		-	-	-		-	-	-	-	-	-		-	-	-		-	-	-	
Included within M Sport Plus Pack STEERING AND CHASSIS Adaptive suspension Not with M Sport suspension AUDIO AND COMMUNICATION		-	-		-	-			-	-	-		-	-	-	-	-	-		-	-	-		· ·	•	-	
Included within M Sport Plus Pack STEERING AND CHASSIS Adaptive suspension Not with M Sport suspension AUDIO AND COMMUNICATION Apple CarPlay® preparation ^{1, 2, 3}	•	•	•		•	•			•		•		•		•	-	•	•		-	•	•		•	•	•	
Included within M Sport Plus Pack STEERING AND CHASSIS Adaptive suspension Adaptive suspension AUDIO AND COMMUNICATION Apple CarPlay® preparation ^{1, 2, 3} BMW Emergency Call ³		•	•		•	•		•	•		•	:		•		-	•	•	•	-	•	•	:	•	•		:
Included within M Sport Plus Pack STEERING AND CHASSIS Adaptive suspension Not with M Sport suspension AUDIO AND COMMUNICATION Apple CarPlay® preparation ^{1, 2, 3} BMW Emergency Call ³ BMW Navigation System	•	-			-	-		•	•		•	:				-	•		•		•	•	:	·	•	•	•
Included within M Sport Plus Pack STEERING AND CHASSIS Adaptive suspension Adaptive suspension AUDIO AND COMMUNICATION Apple CarPlay® preparation ^{1, 2, 3} BMW Emergency Call ³ BMW Navigation System BMW Online Services ^{1, 4}	•		•				•	•	•		•	:	•		•		•	•	•	-	•	•	•	·		•	•
Included within M Sport Plus Pack STEERING AND CHASSIS Adaptive suspension Not with M Sport suspension AUDIO AND COMMUNICATION Apple CarPlay® preparation ^{1, 2, 3} BMW Emergency Call ³ BMW Navigation System BMW Online Services ^{1, 4} BMW TeleServices ³	-	•			•	·	-	•	•		•	:	•		•	-	•		1 1 1 1	- - -	· ·	•	:	· •	•	•	• • • •
Included within M Sport Plus Pack STEERING AND CHASSIS Adaptive suspension Not with M Sport suspension AUDIO AND COMMUNICATION Apple CarPlay® preparation ^{1, 2, 3} BMW Emergency Call ³ BMW Navigation System BMW Navigation System BMW TeleServices ^{1, 4} BMW TeleServices ³ Connected eDrive Services ^{1, 3}	· · · · · · · · · · · · · · · · · · ·	-	- - - -		-	-	- - - -	*	-		•	•	•		•	-	-	-		-	-	•	*	•			•
Included within M Sport Plus Pack STEERING AND CHASSIS Adaptive suspension Adaptive suspension AUDIO AND COMMUNICATION Apple CarPlay [®] preparation ^{1, 2, 3} BMW Emergency Call ³ BMW Navigation System BMW Online Services ^{1, 4} BMW TeleServices ³	-		•		· ·	- - -	-	•		- - -	•	:	•	- -	•		-	•	1 1 1 1	- - -	· •	- -	•	- - -	•	•	• • • •
Included within M Sport Plus Pack STEERING AND CHASSIS Adaptive suspension Not with M Sport suspension AUDIO AND COMMUNICATION Apple CarPlay® preparation ^{1, 2, 3} BMW Emergency Call ³ BMW Navigation System BMW Navigation System BMW TeleServices ^{1, 4} BMW TeleServices ³ Connected eDrive Services ^{1, 3} Loudspeaker system – harman/kardon	· · · · · · · · · · · · · · · · · · ·	-	- - - -		-	-	-	*	-	- - -	•	•	•	- - -	•	-	-	-		-	-	· ·	*	•			•

Not with = these options are not available for ordering together / = Indicates 'or' ¹ = Requires a free BMW ConnectedDrive account. ² = Compatibility and functions may vary due to the model year of the iPhone[®] and the version of software installed on it. Functions using a data connection will use data from the SIM card in the iPhone[®]. Additional data charges may be applied by the mobile network provider. ³ = Available and active without runtime limitations. Usage cannot be guaranteed permanently due to potential future technical developments (of the Service availability and/or Smartphone compatibility/operating systems). ⁴ = Available for 3 years, renewable thereafter.

Sprivel8i Sport sprivel8i Sport sprivel8i M Sport sprivel8i M Sport sprivel8i Sport sprivel8i M Sport sprivel8i Sport sprivel8i M Sport sprivel8d Sport sprivel8d Sport sprivel8d Sport sprivel8d Sport sprivel8d Sport sprivel8d M Sport sprivel8d M Sport

LIGHT AL



LIGHT ALLOY WH	FEI S	sDrive18i SE	sDrive18i Sport	sDrive18i xLine	sDrive18i M Sport	sDrive20i SE	sDrive20i Sport	sDrive20i xLine	sDrive20i M Sport	xDrive20i SE	xDrive20i Sport	xDrive20i xLine	xDrive20i M Sport	xDrive25e Sport	xDrive25e xLine	xDrive25e M Sport	sDrive18d SE	sDrive18d Sport	sDrive18d xLine	sDrive18d M Sport	xDrive18d SE	xDrive18d Sport	xDrive18d xLine	xDrive18d M Sport	xDrive20d SE	xDrive20d Sport	xDrive20d xLine	xDrive20d M Sport
	17" V-spoke style 560	•	-	-	-	•	-	-	-	•	-	-	-	-	-	-	•	-	-	-	•	-	-	-	•	-	-	-
	17" Double-spoke style 564		-	-	-		-	-	-		-	-	-	-	-	-		-	-	-		-	-	-		-	-	-
	18" Y-spoke style 566	-	-		-	-	-		-	-	-		-	-		-	-	-		-	-	-		-	-	-		-
	18" Double-spoke style 578, Jet Black	-	•	-	-	-	•	-	-	-	•	-	-	•	-	-	-	•	_	-	-	•	-	-	-	•	-	-
	18" Y-spoke style 579, Bicolour	-	-	•	-	-	-	•	-	-	-	-	-	-	•	-	-	-		-	-	-		-	-	-	•	-

		sDrive18i SE	sDrive18i Sport	sDrive18i xLine	sDrive18i M Sport	sDrive20i SE	sDrive20i Sport	sDrive20i xLine	sDrive20i M Sport	xDrive20i SE	xDrive20i Sport	xDrive20i xLine	xDrive20i M Sport	xDrive25e Sport	xDrive25e xLine	xDrive25e M Sport	sDrive18d SE	sDrive18d Sport	sDrive18d xLine	sDrive18d M Sport	xDrive18d SE	xDrive18d Sport	xDrive18d xLine	xDrive18d M Sport	xDrive20d SE	xDrive20d Sport	xDrive20d xLine	xDrive20d M Sport
LIGHT ALLOY WH	EELS																											
	19" Y-spoke style 511	-		-	-	-		-	-	-		-	-		-	-	-		-	-	-		-	-	-		-	-
	18" M Double-spoke style 570 M	-	-	-	•	-	-	-	•	-	-	-	•	-	-	•	-	-	-	•	-	-	-	•	-	-	-	
	19" Y-spoke style 580, Bicolour	-	-		-	-	-		-	-	-		-	-		-	-	-		-	-	-		-	-	-		-
	19" M Double-spoke style 816 M, Bicolour Only with M Sport Plus Pack	-	-	-		-	-	-		-	-	-		-	-		-	-	-		-	-	-		-	-	-	

